

Lane County

Tax Distribution Detail

For March 1 - 31, 2019

Funds Distributed on April 11, 2019





To all Lane County Taxing Districts:

Below is a summary, and detailed documents, showing taxes paid to your district either by LGP deposit or ACH on <u>April 11</u>, <u>2019</u>.

The summary sheets are in alphabetical order however you may notice we have combined information for those of you who collect for multiple districts.

To find your detailed Fund Revenue Distribution sheet(s), please do a search (**Ctrl+F**) for your specific identifying fund-code located to the left of your district name. If you need to search for multiple districts, utilize Adobe's prior screen navigation keyboard shortcut (**Alt + Left Arrow**) which acts as a browser "back" button.

These reports are also available on our website at https://lanecounty.org/cms/One.aspx?portalId=3585881&pageId=4082568.

If you have any questions please contact Andrew Bemiller at andrew.bemiller@co.lane.or.us or Crystal Nevins at crystal.nevins@co.lane.or.us.

^{*}Please note: Since early 2017, Lane County has posted all tax distribution reports online. Please note that Lane County will no longer be providing year end summary reports. All distribution information will be available at our website anytime. Please contact us if you need any assistance navigating to our website or obtaining your districts detailed information.



Fund-Code	District Name	Tax Distribution	CG UR Taxes	Total
45-4114	Alsea School District 7J	40.19		40.19
60-6004	Bailey Spencer Rural Fire Protection District	570.94	-	570.94
45-4052	Bethel School District 52	67,867.75	-	67,867.75
47-4521	Bethel School District 52 Bond	19,299.07	-	19,299.07
45-4090	Blachly School District	1,245.09	-	1,245.09
67-6705	Blue River Water District	91.81	-	91.81
50-5005	City of Coburg	2,860.94	-	2,860.94
50-5006	Coburg Urban Renewal	1,567.09	-	1,567.09
50-5010	City of Cottage Grove	19,242.24	2.32	19,244.56
50-5015	City of Creswell	4,120.53	-	4,120.53
50-5030	City of Eugene	503,087.52	-	503,087.52
50-5031	Eugene Urban Renewal Downtown	10,208.55	-	10,208.55
50-5033	Eugene Urban Renewal Riverfront	9,395.88	-	9,395.88
50-5032	Eugene Urban Renewal SL Downtown	46.34	-	46.34
50-5037	Eugene 10	0.28	-	0.28
50-5036	Eugene Tax 13	0.62	-	0.62
50-5038	Eugene TD93-06	1.57	-	1.57
50-5034	Eugene Urban Renewal Special Levy-Riverfront	12.36	_	12.36
50-5039	City of Eugene-Eug93-06TD	0.38		0.38
50-5041	City of Eugene-Eug97-05	0.19	_	0.19
50-5035	City of Florence	11,215.99	-	11,215.99
50-5040	City of Junction City	10,863.08	-	10,863.08
50-5045	City of Lowell	592.21	-	592.21
50-5050	City of Oakridge	4,316.05	-	4,316.05
50-5055	City of Springfield	128,532.53	-	128,532.53
50-5057	Glenwood Urban Renewal Dist.	4,109.76	-	4,109.76
50-5056	Springfield Downtown UR	2,900.33	-	2,900.33
81-8101	Lane County Metropolitan WW Ser District	113.07	-	113.07
50-5060	City of Veneta	6,564.84	-	6,564.84
50-5065	City of Westfir	527.67	-	527.67
60-6008	Coburg Rural Fire Protection District	2,512.31	-	2,512.31
62-6008	Coburg RFPD - Bond	41.92	-	41.92
45-4040	Creswell School District 40	21,105.24	-	21,105.24
67-6707	Creswell Water Control District	3.73	-	3.73
45-4066	Crow-Applegate-Lorane School District 66	6,875.20	-	6,875.20
05-0000	Lane Education Service District	30,041.86	0.08	30,041.94
45-4071	Lowell School District 71	5,652.46	-	5,652.46
45-4079	Marcola School District 79J	5,213.20	-	5,213.20
68-9010	Dearborn Island Water Control	21.47	-	21.47
60-6020	Dexter Rural Fire Protection District	1,435.81	-	1,435.81
74-0000	Dexter Sanitary Dist.	40.91	-	40.91
60-6028	Eugene Rural Fire Protection District	1,570.29	-	1,570.29
45-4004	Eugene School District 4J	464,266.34	-	464,266.34



Fund-Code	District Name	Tax Distribution	CG UR Taxes	<u>Total</u>
69-6925	Fern Ridge Library District	2,718.85		2,718.85
45-4028	Fern Ridge School District 28J	26,370.64	-	26,370.64
68-6830	Fertile District Improvement	6.32	<u>-</u>	6.32
67-6710	Glenwood Water District	759.12	-	759.12
60-6032	Goshen Rural Fire Protection District	2,734.57	<u>-</u>	2,734.57
60-6048	Pleasant Hill Rural Fire Protection District	1,610.59	-	1,610.59
45-4155	Harrisburg School District 7	953.23	-	953.23
45-4055	Harrisburg School District/Wyatt	0.59	-	0.59
60-6034	Hazeldell Fire District	637.96	-	637.96
67-6715	Heceta Water District	25.96	-	25.96
60-6036	Junction City Rural Fire Protection District	5,311.36	-	5,311.36
45-4069	Junction City School District 69	28,388.97	-	28,388.97
68-6835	Junction City Water Control District	1,114.88	-	1,114.88
68-6836	Junction City Water Control District-SPECIAL	156.03	-	156.03
60-6039	Lake Creek Rural Fire Protection District	481.26	-	481.26
48-4180	Lane Community College	114,139.12	0.33	114,139.45
24-1789	LANE COUNTY General Fund	174,067.64	0.54	174,068.18
24-1900	LANE COUNTY General Fund (Late file penalty)	1,373.13	-	1,373.13
290-170	Lane County Local Option	68,765.06	-	68,765.06
36-1706	Lane County General Obligation Bonds	(36.41)	-	(36.41)
67-6720	Mapleton Water District	0.06	-	0.06
56-0001	CAFR Interest Tier 1&2	68,356.36	-	68,356.36
24-0109	Lane County Misc Fees	(109,738.29)	-	(109,738.29)
242-576	Lane County Ext Svc Local Option - OSU	1,924.57	-	1,924.57
60-6040	Lane Fire Authority	17,748.60	-	17,748.60
60-6030	Lane County Fire District #1	1,178.63	-	1,178.63
69-6950	Lane Library District	1,711.38	-	1,711.38
45-4143	Lincoln County School District 143	1,019.81	-	1,019.81
45-4165	Lincoln County School District 165	0.57	-	0.57
45-4170	Linn-Benton-Lincoln ESD	122.31	-	122.31
60-6042	Lorane Rural Fire Protection District	445.95	-	445.95
60-6044	Lowell Rural Fire Protection District	1,954.86	-	1,954.86
57-0000	Manufactured Structure Ombudsman Fee	194.17	-	194.17
60-6060	Mapleton Fire Department	402.29	-	402.29
45-4032	Mapleton School District 32	3,473.93	-	3,473.93
67-6725	Marcola Water District	48.40	-	48.40
60-6072	McKenzie Fire & Rescue	5,965.33	-	5,965.33
62-6072	McKenzie RFPD - Bond	0.73	-	0.73
67-6727	McKenzie Palisades Water Supply Corp	26.03	-	26.03
73-6727	Water District Bond Retirement	0.05	-	0.05
45-4068	McKenzie School District 68	7,877.18		7,877.18



Fund-Code	District Name	Tax Distribution	CG UR Taxes	<u>Total</u>
60-6045	Mohawk Valley Rural Fire Protection District	3,097.84	-	3,097.84
60-6046	Monroe Rural Fire Protection District	127.48	-	127.48
45-4102	Monroe School District 1J	368.75	-	368.75
64-0000	Noti Lighting	1.60	-	1.60
45-4076	Oakridge School District 76	6,406.19	-	6,406.19
55-0000	Oregon Dept. of Forestry	1,147.09	-	1,147.09
55-0001	Oregon Dept. of Forestry	1,327.84	-	1,327.84
55-0002	Oregon Dept. of Forestry	1,723.42	-	1,723.42
55-0003	Oregon Dept. of Forestry	2,264.36	-	2,264.36
45-4001	Pleasant Hill School District 1	17,887.33	-	17,887.33
75-0000	Port of Siuslaw	1,296.30	-	1,296.30
67-6735	Rainbow Water & Fire District	5,982.47	-	5,982.47
70-7010	River Road Park & Rec District	7,834.41	-	7,834.41
68-6845	River Road Water Control Subdistrict 1	54.00	-	54.00
67-6740	River Road Water District	4,098.99	-	4,098.99
60-6052	Santa Clara Rural Fire Protection District	4,274.00	-	4,274.00
67-6900	Shangri La Water District	218.10	-	218.10
69-6975	Siuslaw Public Library District	3,983.11	-	3,983.11
60-6056	Siuslaw Rural Fire Protection District	7,963.88	-	7,963.88
45-4097	Siuslaw School District 97J	41,766.65	-	41,766.65
60-6065	South Lane Co. Fire & Rescue	14,494.91	0.39	14,495.30
60-6064	South Lane Co. Fire Protection District	15.05	-	15.05
60-6012	South Lane Co. Fire & Rescue(Creswell RFPD)	8.79	-	8.79
45-4045	South Lane School District 45J	40,749.90	2.49	40,752.39
45-4019	Springfield School District 19	137,500.76	-	137,500.76
60-6068	Swisshome Deadwood Rural Fire Protection District	241.71	-	241.71
60-6075	Upper McKenzie Rural Fire Protection District	965.83	-	965.83
50-5043	Urban Renewal-City of Florence	2,024.10	-	2,024.10
50-5061	Veneta Urban Renewal Agency	2,939.21	-	2,939.21
65-0000	Western Lane Ambulance District	6,222.72	-	6,222.72
60-6080	Willakenzie Rural Fire Protection District	2,336.36	-	2,336.36
70-7020	Willamalane Park & Rec District	46,426.29	-	46,426.29
60-6084	Zumwalt Rural Fire Protection District	1,313.13	-	1,313.13
Total		2,147,529.97	6.15	2,147,536.12

Amount to be Distributed	Current Pay Period		\$	6.15	
	No Row River Urbar	n Renewal			
City of Cottage Grove Urba	n Renewal Distribution				
Taxing District	Trononal Blandard	Percent of Total		Amount Distributed	
Lane County Lane County Bond	24-1789	7.7604103% 0.9488338%	\$	0.48 0.06	
City of Cottage Grove	50-5010	37.6645500%		2.32	
Lane Community College LCC Bond	48-4180	3.7800708% 1.5868848%		0.23 0.10	
Lane ESD	05-0000	1.3628038%		0.08	
South Lane School Dist. South Lane SD Bond	45-4045	29.0218586% 11.5642936%	'	1.78 0.71	
South Lane RFPD	60-6065	6.3102943%		0.39	
			\$	6.15	
Any amount collected for the Row River Urban Renewal that pertains to your district					
Has been added to the Fund	Revenue Distribution for yo	our LGP or Bank	Deposit Total	•	



District Fu	nd Account	Description	Year	Period Revenue
LANE COUN	TY			
24-	1789 LANE COUNTY			
	24-1789-27101	Revenue	2018	\$140,028.72
			2017	\$9,724.58
			2016	\$7,346.04
			2015	\$10,232.76
			2014	\$617.86
			2013	(\$1,193.22)
			2012	(\$1,590.88)
			2011	\$111.05
			2010	\$67.17
			2009	\$11.81
			2008	\$0.80
			2007	\$38.95
			2006	\$2.76
			2005	\$2.64
			2000	\$2.19
			1985	\$39.83
			1984	\$37.30
			1983	\$24.17
	24-1789-27102	Interest Revenue	2018	\$1,812.18
			2017	\$1,715.24
			2016	\$2,169.42
			2015	\$2,750.13
			2014	\$292.05
			2013	\$303.67
			2012	\$94.09
			2011	\$90.10
			2010	\$61.72
			2009	\$11.92
			2008	\$0.95
			2007	\$48.73
			2006	\$3.79
			2005	\$3.86
			2000	\$4.49
			1985	\$318.19
			1984	\$328.17
			1983	\$241.30
	24-1789-27103	Refund Interest Revenue	2019	(\$1,686.89)
			Fund Total:	\$174,067.64
24-	1900 LATE FILING PENALTIES			
	24-1900-27101	Revenue	2018	\$1,134.94
			2017	\$69.11
			2016	\$54.94
			2015	\$70.79
			2014	\$4.38
			2013	(\$8.42)
			2012	(\$11.71)
			2011	\$0.93
			2010	\$0.59
			2009	\$0.11
			2008	\$0.01
			2007	\$0.33





District	Fund	Account	Description	Year	Period Revenue
		24-1900-27101	Revenue	2006	\$0.02
				2005	\$0.02
		24-1900-27102	Interest Revenue	2018	\$14.69
				2017	\$12.23
				2016	\$16.26
				2015	\$19.03
				2014	\$2.07
				2013	\$2.13
				2013	\$0.70
				2012	\$0.77 \$0.77
				2010	\$0.77 \$0.55
				2009	\$0.11
				2008	\$0.01
				2007	\$0.43
				2006	\$0.03
				2005	\$0.03
		24-1900-27103	Refund Interest Revenue	2019	(\$11.95)
				Fund Total:	\$1,373.13
	242-57	66015 LANE COUNTY EXT SVC LOC	AL OPTION		
		242-5766015-27101	Revenue	2018	\$1,655.75
				2017	\$115.19
				2016	\$86.89
		242-5766015-27102	Interest Revenue	2018	\$21.43
				2017	\$20.34
				2016	\$25.60
		242-5766015-27103	Refund Interest Revenue	2019	(\$0.63)
				Fund Total:	\$1,924.57
	290-17	06 LANE COUNTY LOCAL OPTION			
		290-1706-27101	Revenue	2018	\$56,847.61
				2017	\$2,918.53
				2016	\$2,201.01
				2015	\$4,412.81
				2014	\$265.31
				2013	(\$507.89)
		290-1706-27102	Interest Revenue	2018	\$735.68
		200 1100 21102		2017	\$514.76
				2016	\$650.01
				2015	\$1,186.00
				2013	\$1,186.00
				2014	\$129.24
		290-1706-27103	Refund Interest Revenue	2013	\$129.24 (\$713.39)
		200 1700 27100	Rolana interest Revende		
	20 470	C. LANE COUNTY DOND		Fund Total:	\$68,765.06
	36-170		Davanua	2014	ΦEO 04
		36-1706-27101	Revenue	2014	\$50.81 (\$101.06)
				2013	• • •
				2012	(\$138.80)
				2011	\$9.99
				2010	\$5.92
				2009	\$1.09
				2008	\$0.08
				2007	\$3.74
				2006	\$0.28





Fund Revenue Distribution For Period

From 03-01-2019 To 03-31-2019

1706-27101 1706-27102	Revenue Interest Revenue	2005 2000 2014 2013 2012 2011 2010 2009 2008 2007 2006 2005 2000	\$0.27 \$0.29 \$24.04 \$25.74 \$8.21 \$8.09 \$5.45 \$1.10 \$0.09 \$4.67 \$0.39 \$0.39
1706-27102	Interest Revenue	2014 2013 2012 2011 2010 2009 2008 2007 2006 2005 2000	\$24.04 \$25.74 \$8.21 \$8.09 \$5.45 \$1.10 \$0.09 \$4.67 \$0.39 \$0.39
1706-27102	Interest Revenue	2013 2012 2011 2010 2009 2008 2007 2006 2005 2000	\$25.74 \$8.21 \$8.09 \$5.45 \$1.10 \$0.09 \$4.67 \$0.39 \$0.39
		2012 2011 2010 2009 2008 2007 2006 2005 2000	\$8.21 \$8.09 \$5.45 \$1.10 \$0.09 \$4.67 \$0.39 \$0.39
		2011 2010 2009 2008 2007 2006 2005 2000	\$8.09 \$5.45 \$1.10 \$0.09 \$4.67 \$0.39 \$0.39
		2010 2009 2008 2007 2006 2005 2000	\$5.45 \$1.10 \$0.09 \$4.67 \$0.39 \$0.39
		2009 2008 2007 2006 2005 2000	\$1.10 \$0.09 \$4.67 \$0.39 \$0.39
		2008 2007 2006 2005 2000	\$0.09 \$4.67 \$0.39 \$0.39
		2007 2006 2005 2000	\$4.67 \$0.39 \$0.39
		2006 2005 2000	\$0.39 \$0.39
		2005 2000	\$0.39
		2000	
			<u></u> ውስ ድስ
		1985	\$68.32
		1984	\$70.46
	5.4.4.4.5.5	1983	\$51.81
1706-27103	Refund Interest Revenue	2019	(\$138.38)
		Fund Total:	(\$36.41)
		District Total:	\$246,093.99
	Totals	by Year: 2019	(\$2,551.24)
		2018	\$202,251.00
		2017	\$15,089.98
		2016	\$12,550.17
		2015	\$18,671.52
		2014	\$1,381.90
		2013	(\$1,349.81)
		2012	(\$1,638.39)
			\$220.93
			\$141.40
			\$26.14
			\$1.94
			\$96.85
			\$7.27
			\$7.21
			\$7.57
			\$426.34
			\$435.93
		1983	\$317.28
		Totals	2018 2017 2016 2015 2014 2013 2012 2011 2010 2009 2008 2007 2006 2005 2000 1985 1984



District	Fund	Account	Description	Year	Period Revenue
LANE C	OUNTY	- MISCELLANEOUS REVENUE			
	01-900	00 PREPAYMENTS			
		01-9000-27101-011	Prepay Suspense	2019	(\$60,284.00)
		01-9000-27101-023	Prepay Manufactured Structure	2019	\$625.28
		01-9000-27101-025	Prepay Farm Deferrals	2019	\$24,909.12
		01-9000-27101-033	Prepay Clerical Error	2019	\$2,634.69
				Fund Total:	(\$32,114.91)
	1001	REFUNDS & OVER/SHORT			
		01-0000-11002	Over and Short	2019	\$26.63
		01-0000-27105	Refund	2019	(\$85,968.93)
	0.4.00			Fund Total:	(\$85,942.30)
	24-000		Davianua	2047	#000 00
		24-0000-27101	Revenue	2017	\$286.88
				2016	\$49.82
				2015	\$84.00
				2014	\$599.32
				2013	\$1,127.71
				2012	\$40.00
				2011	\$20.00
				2010	\$20.00
				2009	\$20.00
				2008	\$1.30
		24-2710450-46652	Warrant Recording Fee Revenue	2017	\$459.00
				2016	\$79.72
				2015	\$136.00
				2013	\$32.00
				2012	\$64.00
				2011	\$32.00
				2010	\$32.00
				2009	\$32.00
				2008	\$2.78
		24-2710460-46652	HCSD Recording Fee Revenue	2016	\$52.32
			-	2015	\$86.32
				2013	\$21.00
				2012	\$32.00
				2011	\$16.00
				2010	\$16.00
				2009	\$16.00
				Fund Total:	\$3,358.17
	24-010	9 LC - MISC FEES			
		24-0109-43370-040	Foreclosure Fee	2014	\$150.00
				2013	\$675.00
		24-0109-44450-020	Public Information(PTM)	2019	\$385.75
		24-0109-44450-080	Public Information(Appraisal)	2019	\$85.00
		24-0109-46684-020	AT Application Fee	2019	\$3,000.00
		24-0109-48985-040	Bank Return Item Fee	2018	\$560.00
				2017	\$70.00
				2016	\$35.00
				Fund Total:	\$4,960.75



District	Fund	Account	Description	Year	Period Revenue
				District Total:	(\$109,738.29)
				Totals by Year: 2019	(\$114,586.46)
				2018	\$560.00
				2017	\$815.88
				2016	\$216.86
				2015	\$306.32
				2014	\$749.32
				2013	\$1,855.71
				2012	\$136.00
				2011	\$68.00
				2010	\$68.00
				2009	\$68.00

2008

\$4.08



District	Fund	Account	Description	Year	Period Revenue
STATE	OF OREG	ON			
	56-0000	CAFR INTEREST TIER 1			
		56-0000-27102	Interest Revenue	2018	\$9,390.49
				2017	\$8,652.19
				2016	\$10,584.41
				2015	\$13,548.20
				2014	\$1,151.96
				2013	\$1,192.10
				2012	\$452.05
				2011	\$438.46
				2010	\$304.90
				2009	\$60.02
				2008	\$4.77
				2007	\$238.71
				2006	\$19.08
				2005	\$19.49
				2000	\$21.60
				1985	\$1,528.08
				1984	\$1,575.98
				1983	\$1,158.81
				Fund Total:	\$50,341.30
	56-0001				
		56-0001-27102	Interest Revenue	2018	\$3,353.25
				2017	\$3,093.62
				2016	\$3,813.79
				2015	\$4,835.85
				2014	\$400.33
				2013	\$414.17
				2012	\$169.32
				2011	\$161.22
				2010	\$112.65
				2009	\$21.93
				2008	\$1.66
				2007	\$84.72
				2006	\$6.92
				2005	\$7.20
				2000	\$7.53
				1985	\$548.76
				1984	\$565.98
				1983	\$416.16
				Fund Total:	\$18,015.06



District Fund Account Description Year **Period Revenue District Total:** \$68,356.36 Totals by Year: 2018 \$12,743.74 2017 \$11,745.81 2016 \$14,398.20 2015 \$18,384.05 2014 \$1,552.29 2013 \$1,606.27 2012 \$621.37 2011 \$599.68 2010 \$417.55 2009 \$81.95 2008 \$6.43 2007 \$323.43 2006 \$26.00 2005 \$26.69 2000 \$29.13 1985 \$2,076.84

1984

1983

\$2,141.96

\$1,574.97



District	Fund	Account	Description	Year	Period Revenue
CITY OF	COBUR	3			
	50-5005	CITY OF COBURG			
		50-5005-27101	Revenue	2018	\$2,368.14
				2017	\$156.14
				2016	\$117.98
				2015	\$161.74
				2014	\$7.95
				2013	(\$16.13)
				2012	(\$24.31)
				2011	\$1.71
				2010	\$1.07
				2009	\$0.18
				2008	\$0.01
				2007	\$0.65
				2006	\$0.05
				2005	\$0.05
				2000	\$0.03
				1985	\$0.65
				1984	\$0.63
				1983	\$0.44
		50-5005-27102	Interest Revenue	2018	\$19.86
				2017	\$17.90
				2016	\$23.06
				2015	\$28.61
				2014	\$2.75
				2013	\$3.03
				2012	\$0.94
				2011	\$0.90
				2010	\$0.63
				2009	\$0.12
				2008	\$0.01
				2007	\$0.53
				2006	\$0.04
				2005	\$0.04
				2000	\$0.04
				1985	\$3.02
				1984	\$3.11
				1983	\$2.29
		50-5005-27103	Refund Interest Revenue	2019	(\$22.92)
				Fund Total:	\$2,860.94



District Fund Account Description Year **Period Revenue** \$2,860.94 **District Total:** 2019 (\$22.92) Totals by Year: 2018 \$2,388.00 2017 \$174.04 2016 \$141.04 2015 \$190.35 2014 \$10.70 2013 (\$13.10)2012 (\$23.37) 2011 \$2.61 2010 \$1.70 2009 \$0.30 2008 \$0.02 2007 \$1.18 2006 \$0.09 2005 \$0.09 2000 \$0.07

1985

1984

1983

\$3.67

\$3.74

\$2.73



District	Fund	Account	Description	Year	Period Revenue
CITY OF	COTTAC	GE GROVE			
	50-5010	CITY OF COTTAGE GROVE			
		50-5010-27101	Revenue	2018	\$15,762.74
				2017	\$1,094.40
				2016	\$832.87
				2015	\$1,160.83
				2014	\$70.61
				2013	(\$136.15)
				2012	(\$182.02)
				2011	\$13.10
				2010	\$7.89
				2009	\$1.36
				2008	\$0.10
				2007	\$4.52
				2006	\$0.31
				2005	\$0.30
				2000	\$0.23
				1985	\$6.63
				1984	\$6.17
				1983	\$4.74
		50-5010-27102	Interest Revenue	2018	\$132.20
				2017	\$125.58
				2016	\$162.69
				2015	\$205.29
				2014	\$24.57
				2013	\$25.56
				2012	\$6.99
				2011	\$6.89
				2010	\$4.70
				2009	\$0.89
				2008	\$0.07
				2007	\$3.66
				2006	\$0.28
				2005	\$0.28
				2000	\$0.30
				1985	\$30.84
				1984	\$31.81
		50 5040 07400	Defend leterant D	1983	\$23.39
		50-5010-27103	Refund Interest Revenue	2019	(\$192.38)
				Fund Total:	\$19,242.24



District Fund Account Description Year **Period Revenue** \$19,242.24 **District Total:** (\$192.38) Totals by Year: 2019 2018 \$15,894.94 2017 \$1,219.98 2016 \$995.56 2015 \$1,366.12 2014 \$95.18 2013 (\$110.59) 2012 (\$175.03) 2011 \$19.99 2010 \$12.59 2009 \$2.25 2008 \$0.17 2007 \$8.18 2006 \$0.59 2005 \$0.58 2000 \$0.53

1985

1984

1983

\$37.47

\$37.98

\$28.13

Page 2



District	Fund	Account	Description	Year	Period Revenue
CITY OF	CRESW	/ELL			
	50-501	5 CITY OF CRESWELL			
		50-5015-27101	Revenue	2018	\$3,400.61
				2017	\$232.62
				2016	\$175.59
				2015	\$242.86
				2014	\$14.69
				2013	(\$28.56)
				2012	(\$38.10)
				2011	\$2.62
			2010	\$1.57	
			2009	\$0.26	
				2008	\$0.02
				2007	\$0.84
				2006	\$0.06
				2005	\$0.05
				2000	\$0.03
				1985	\$0.60
				1984	\$0.57
				1983	\$0.41
		50-5015-27102	Interest Revenue	2018	\$28.53
				2017	\$26.71
				2016	\$34.31
				2015	\$42.93
				2014	\$5.10
				2013	\$5.37
				2012	\$1.46
				2011	\$1.37
				2010	\$0.94
				2009	\$0.18
				2008	\$0.01
				2007	\$0.68
				2006	\$0.05
				2005	\$0.05
				2000	\$0.04
				1985	\$2.31
				1984	\$2.38
				1983	\$1.75
		50-5015-27103	Refund Interest Revenue	2019	(\$40.38)
				Fund Total:	\$4,120.53



District Fund Account Description Year **Period Revenue** \$4,120.53 **District Total:** 2019 (\$40.38) Totals by Year: 2018 \$3,429.14 2017 \$259.33 2016 \$209.90 2015 \$285.79 2014 \$19.79 2013 (\$23.19)2012 (\$36.64) 2011 \$3.99 2010 \$2.51 2009 \$0.44 2008 \$0.03 2007 \$1.52 2006 \$0.11 2005 \$0.10 2000 \$0.07 1985

\$2.91

\$2.95

\$2.16

Page 2

1984

1983



District	Fund	Account	Description	Year	Period Revenue
CITY OF	EUGEN	E			
	50-503	CITY OF EUGENE			
		50-5030-27101	Revenue	2018	\$414,646.71
				2017	\$28,107.32
				2016	\$21,325.38
				2015	\$29,526.78
				2014	\$1,768.35
				2013	(\$3,433.38)
				2012	(\$4,568.84)
				2011	\$318.71
				2010	\$200.04
				2009	\$35.82
				2008	\$2.33
				2007	\$110.59
				2006	\$8.65
				2005	\$8.59
				2000	\$6.18
				1985	\$154.86
				1984	\$148.52
				1983	\$111.65
		50-5030-27102	Interest Revenue	2018	\$3,477.76
				2017	\$3,225.59
				2016	\$4,165.47
				2015	\$5,221.59
				2014	\$615.19
				2013	\$645.13
				2012	\$175.14
				2011	\$167.54
				2010	\$119.06
				2009	\$23.38
				2008	\$1.71
				2007	\$89.54
				2006	\$7.67
				2005	\$8.07
				2000	\$8.24
				1985	\$543.07
				1984	\$560.11
				1983	\$411.84
		50-5030-27103	Refund Interest Revenue	2019	(\$4,856.84)
				Fund Total:	\$503,087.52



District Fund Account Description Year **Period Revenue District Total:** \$503,087.52 Totals by Year: 2019 (\$4,856.84) 2018 \$418,124.47 2017 \$31,332.91 2016 \$25,490.85 2015 \$34,748.37 2014 \$2,383.54 2013 (\$2,788.25)2012 (\$4,393.70) 2011 \$486.25 2010 \$319.10 2009 \$59.20 2008 \$4.04 2007 \$200.13 2006 \$16.32 2005 \$16.66

2000

1985

1984

1983

\$14.42

\$697.93

\$708.63

\$523.49



District	Fund	Account	Description	Year	Period Revenue
CITY OF	FLORE	NCE			
	50-5035	CITY OF FLORENCE			
		50-5035-27101	Revenue	2018	\$9,182.10
				2017	\$643.38
				2016	\$490.48
				2015	\$688.50
				2014	\$44.23
				2013	(\$90.12)
				2012	(\$105.79)
				2011	\$7.51
				2010	\$5.16
				2009	\$0.89
				2008	\$0.06
				2007	\$2.95
				2006	\$0.21
				2005	\$0.20
				2000	\$0.17
				1985	\$1.99
				1984	\$3.43
				1983	\$2.38
		50-5035-27102	Interest Revenue	2018	\$77.00
				2017	\$73.86
				2016	\$95.79
				2015	\$121.75
				2014	\$15.37
				2013	\$16.91
				2012	\$4.06
				2011	\$3.95
				2010	\$3.08
				2009	\$0.59
				2008	\$0.05
				2007	\$2.38
				2006	\$0.19
				2005	\$0.19
				2000	\$0.23
				1985	\$17.83
				1984	\$18.39
				1983	\$13.53
		50-5035-27103	Refund Interest Revenue	2019	(\$126.89)
				Fund Total:	\$11,215.99



District Fund Account Description Year **Period Revenue** \$11,215.99 **District Total:** Totals by Year: 2019 (\$126.89) 2018 \$9,259.10 2017 \$717.24 2016 \$586.27 2015 \$810.25 2014 \$59.60 2013 (\$73.21) 2012 (\$101.73) 2011 \$11.46 2010 \$8.24 2009 \$1.48 2008 \$0.11 2007 \$5.33 2006 \$0.40 2005 \$0.39 2000 \$0.40

1985

1984

1983

\$19.82

\$21.82

\$15.91



District	Fund	Account	Description	Year	Period Revenue
CITY OF	JUNCTI	ON CITY			
	50-5040	CITY OF JUNCTION CITY			
		50-5040-27101	Revenue	2018	\$8,968.08
				2017	\$606.41
				2016	\$455.16
				2015	\$630.64
				2014	\$37.74
				2013	(\$72.60)
				2012	(\$96.82)
				2011	\$6.67
				2010	\$3.99
				2009	\$0.68
				2008	\$0.04
				2007	\$2.08
				2006	\$0.14
				2005	\$0.14
				2000	\$0.12
				1985	\$3.28
				1984	\$3.19
				1983	\$2.38
		50-5040-27102	Interest Revenue	2018	\$75.22
				2017	\$69.60
				2016	\$88.92
				2015	\$111.54
				2014	\$13.13
				2013	\$13.63
				2012	\$3.71
				2011	\$3.50
				2010	\$2.38
				2009	\$0.45
				2008	\$0.03
				2007	\$1.69
				2006	\$0.13
				2005	\$0.13
				2000	\$0.16
				1985	\$10.86
				1984	\$11.20
				1983	\$8.23
		50-5040-27103	Refund Interest Revenue	2019	(\$102.75)
				Fund Total:	\$10,863.08



District Fund Account Description Year **Period Revenue** \$10,863.08 **District Total:** 2019 (\$102.75) Totals by Year: 2018 \$9,043.30 2017 \$676.01 2016 \$544.08 2015 \$742.18 2014 \$50.87 2013 (\$58.97)2012 (\$93.11) 2011 \$10.17 2010 \$6.37 2009 \$1.13 2008 \$0.07 2007 \$3.77 2006 \$0.27 2005 \$0.27 2000 \$0.28

\$14.14

\$14.39

\$10.61

1985

1984

1983



District	Fund	Account	Description	Year	Period Revenue
CITY OF	LOWEL	L			
	50-504	5 CITY OF LOWELL			
		50-5045-27101	Revenue	2018	\$484.85
				2017	\$34.02
				2016	\$25.90
				2015	\$36.09
				2014	\$2.21
				2013	(\$4.27)
				2012	(\$5.76)
				2011	\$0.39
				2010	\$0.24
				2009	\$0.04
				2007	\$0.11
				2006	\$0.01
				2005	\$0.01
				2000	\$0.01
				1985	\$0.32
				1984	\$0.33
				1983	\$0.24
		50-5045-27102	Interest Revenue	2018	\$4.06
				2017	\$3.90
				2016	\$5.05
				2015	\$6.36
				2014	\$0.73
				2013	\$0.80
				2012	\$0.23
				2011	\$0.21
				2010	\$0.15
				2009	\$0.03
				2007	\$0.10
				2006	\$0.01
				2005	\$0.01
				2000	\$0.01
				1985	\$0.67
				1984	\$0.69
				1983	\$0.50
		50-5045-27103	Refund Interest Revenue	2019	(\$6.04)
				Fund Total:	\$592.21



District Fund Account Description Year **Period Revenue** \$592.21 **District Total:** 2019 Totals by Year: (\$6.04)2018 \$488.91 2017 \$37.92 2016 \$30.95 2015 \$42.45 2014 \$2.94 2013 (\$3.47)2012 (\$5.53) 2011 \$0.60 2010 \$0.39 2009 \$0.07 2007 \$0.21 2006 \$0.02 2005 \$0.02 2000 \$0.02 1985 \$0.99

\$1.02

\$0.74

1984

1983



District	Fund	Account	Description	Year	Period Revenue
CITY OF	OAKRID	GE			
	50-5050	CITY OF OAKRIDGE			
		50-5050-27101	Revenue	2018	\$3,537.89
				2017	\$246.89
				2016	\$187.06
				2015	\$261.32
				2014	\$17.07
				2013	(\$33.34)
				2012	(\$45.16)
				2011	\$3.20
			2010	\$1.96	
			2009	\$0.35	
			2008	\$0.02	
				2007	\$1.08
				2006	\$0.08
				2005	\$0.08
				2000	\$0.07
				1985	\$2.08
				1984	\$1.96
				1983	\$0.95
		50-5050-27102	Interest Revenue	2018	\$29.67
				2017	\$28.33
				2016	\$36.54
				2015	\$46.19
				2014	\$5.96
				2013	\$6.25
				2012	\$1.73
				2011	\$1.69
				2010	\$1.16
				2009	\$0.22
				2008	\$0.02
				2007	\$0.88
				2006	\$0.07
				2005	\$0.07
				2000	\$0.09
				1985	\$7.38
				1984	\$7.61
				1983	\$5.60
		50-5050-27103	Refund Interest Revenue	2019	(\$46.97)
				Fund Total:	\$4,316.05



District Fund Account Description Year **Period Revenue** \$4,316.05 **District Total:** 2019 (\$46.97) Totals by Year: 2018 \$3,567.56 2017 \$275.22 2016 \$223.60 2015 \$307.51 2014 \$23.03 2013 (\$27.09)2012 (\$43.43) 2011 \$4.89 2010 \$3.12 2009 \$0.57 2008 \$0.04 2007 \$1.96 2006 \$0.15 2005 \$0.15 2000 \$0.16

1985

1984

1983

\$9.46

\$9.57

\$6.55

Page 2



District	Fund	Account	Description	Year	Period Revenue
CITY OF	SPRING	FIELD			
	50-5055	CITY OF SPRINGFIELD			
		50-5055-27101	Revenue	2018	\$105,701.21
				2017	\$7,242.64
				2016	\$5,591.91
				2015	\$7,755.64
				2014	\$503.97
				2013	(\$964.12)
				2012	(\$1,281.85)
				2011	\$89.26
				2010	\$53.89
				2009	\$9.56
				2008	\$0.65
				2007	\$27.39
				2006	\$1.89
				2005	\$1.78
				2000	\$1.20
				1985	\$39.33
				1984	\$38.80
				1983	\$23.97
		50-5055-27102	Interest Revenue	2018	\$886.53
				2017	\$831.20
				2016	\$1,092.29
				2015	\$1,371.53
				2014	\$175.35
				2013	\$181.12
				2012	\$49.13
				2011	\$46.95
				2010	\$32.09
				2009	\$6.25
				2008	\$0.47
				2007	\$22.20
				2006	\$1.68
				2005	\$1.69
				2000	\$1.60
				1985	\$127.43
				1984	\$131.43
				1983	\$96.64
		50-5055-27103	Refund Interest Revenue	2019	(\$1,360.17)
				Fund Total:	\$128,532.53



District Fund Account Description Year **Period Revenue District Total:** \$128,532.53 (\$1,360.17) Totals by Year: 2019 2018 \$106,587.74 2017 \$8,073.84 2016 \$6,684.20 2015 \$9,127.17 2014 \$679.32 2013 (\$783.00)2012 (\$1,232.72) 2011 \$136.21 2010 \$85.98 2009 \$15.81 2008 \$1.12 2007 \$49.59 2006 \$3.57 2005 \$3.47 2000 \$2.80

1985

1984

1983

\$166.76

\$170.23

\$120.61



District	Fund	Account	Description	Year	Period Revenue
CITY OF	VENETA	1			
	50-5060	CITY OF VENETA			
		50-5060-27101	Revenue	2018	\$5,390.03
				2017	\$380.81
				2016	\$282.11
				2015	\$393.50
				2014	\$23.65
				2013	(\$45.12)
				2012	(\$63.77)
				2011	\$4.51
				2010	\$2.68
				2009	\$0.44
				2008	\$0.03
				2007	\$1.37
				2006	\$0.09
				2005	\$0.08
				2000	\$0.06
				1985	\$1.77
				1984	\$1.74
				1983	\$1.28
		50-5060-27102	Interest Revenue	2018	\$45.21
				2017	\$43.69
				2016	\$55.09
				2015	\$69.57
				2014	\$8.24
				2013	\$8.49
				2012	\$2.44
				2011	\$2.37
				2010	\$1.60
				2009	\$0.29
				2008	\$0.03
				2007	\$1.10
				2006	\$0.08
				2005	\$0.08
				2000	\$0.07
				1985	\$5.40
				1984	\$5.57
				1983	\$4.09
		50-5060-27103	Refund Interest Revenue	2019	(\$63.83)
				Fund Total:	\$6,564.84



District Fund Account Description Year **Period Revenue District Total:** \$6,564.84 2019 (\$63.83) Totals by Year: 2018 \$5,435.24 2017 \$424.50 2016 \$337.20 2015 \$463.07 2014 \$31.89 2013 (\$36.63)2012 (\$61.33) 2011 \$6.88 2010 \$4.28 2009 \$0.73 2008 \$0.06 2007 \$2.47 2006 \$0.17 2005 \$0.16

2000

1985

1984

1983

\$0.13

\$7.17

\$7.31

\$5.37



District	Fund	Account	Description	Year	Period Revenue
CITY OF	WESTF	IR			
	50-506	5 CITY OF WESTFIR			
		50-5065-27101	Revenue	2018	\$428.59
				2017	\$30.30
				2016	\$24.05
				2015	\$33.82
				2014	\$1.98
				2013	(\$3.79)
				2012	(\$4.89)
				2011	\$0.34
				2010	\$0.21
				2009	\$0.04
				2007	\$0.11
				2006	\$0.01
				2005	\$0.01
				2000	\$0.01
				1985	\$0.22
				1984	\$0.20
				1983	\$0.16
		50-5065-27102	Interest Revenue	2018	\$3.58
				2017	\$3.49
				2016	\$4.74
				2015	\$5.97
				2014	\$0.67
				2013	\$0.70
				2012	\$0.18
				2011	\$0.18
				2010	\$0.13
				2009	\$0.02
				2007	\$0.09
				2006	\$0.01
				2005	\$0.01
				2000	\$0.01
				1985	\$0.66
				1984	\$0.68
				1983	\$0.50
		50-5065-27103	Refund Interest Revenue	2019	(\$5.32)
				Fund Total:	\$527.67



District Fund Account Description Year **Period Revenue** \$527.67 **District Total:** 2019 Totals by Year: (\$5.32)2018 \$432.17 2017 \$33.79 2016 \$28.79 2015 \$39.79 2014 \$2.65 2013 (\$3.09)2012 (\$4.71) 2011 \$0.52 2010 \$0.34 2009 \$0.06 2007 \$0.20 2006 \$0.02 2005 \$0.02 2000 \$0.02 1985 \$0.88

\$0.88

\$0.66

1984

1983

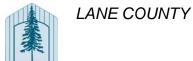


District	Fund	Account	Description	Year	Period Revenue
EUG TA	X 13				
	50-5036	EUG TAX 13			
		50-5036-27102	Interest Revenue	1985	\$0.22
				1984	\$0.23
				1983	\$0.17
				Fund Total:	\$0.62
				District Total:	\$0.62
				Totals by Year: 1985	\$0.22
				1984	\$0.23
				1983	\$0.17



LANE COUNTY

District	Fund	Account	Description	Year	Period Revenue
EUG93-0	O6TD				
	50-5039	EUG93-06TD			
		50-5039-27102	Interest Revenue	1985	\$0.14
				1984	\$0.14
				1983	\$0.10
				Fund Total:	\$0.38
				District Total:	\$0.38
				Totals by Year: 1985	\$0.14
				1984	\$0.14
				1983	\$0.10



Fund Revenue Distribution For Period

From 03-01-2019 To 03-31-2019

District	Fund	Account	Description	Year	Period Revenue
EUG97-0	5TD				
	50-5041	EUG97-05TD			
		50-5041-27102	Interest Revenue	1985	\$0.07
				1984	\$0.07
				1983	\$0.05
				Fund Total:	\$0.19
				District Total:	\$0.19
				Totals by Year: 1985	\$0.07
				1984	\$0.07
				1983	\$0.05



LANE COUNTY

District	Fund	Account	Description	Year	Period Revenue
EUGENE	10				
	50-5037	EUGENE 10 - GENERAL FUND			
		50-5037-27102	Interest Revenue	1985	\$0.10
				1984	\$0.10
				1983	\$0.08
				Fund Total:	\$0.28
				District Total:	\$0.28
			Totals by	/ Year: 1985	\$0.10
				1984	\$0.10
				1983	\$0.08



LANE COUNTY

Fund Revenue Distribution For Period From 03-01-2019 To 03-31-2019

District Fund	Account	Description	Year	Period Revenue
EUGENE TD93-0	6			
50-5038	B EUGENE TD93-06			
	50-5038-27102	Interest Revenue	1985	\$0.56
			1984	\$0.58
			1983	\$0.43
			Fund Total:	\$1.57
			District Total:	\$1.57
			Totals by Year: 1985	\$0.56
			1984	\$0.58
			1983	\$0.43

Page 1



District Fu	nd Account	Description	Year	Period Revenue
BAILEY SPE	NCER RURAL FIRE PROTECT	ION DIS		
60-	6004 BAILEY SPENCER RF	PD		
	60-6004-27101	Revenue	2018	\$469.98
			2017	\$32.42
			2016	\$24.28
			2015	\$33.38
			2014	\$2.00
			2013	(\$3.97)
			2012	(\$5.21)
			2011	\$0.35
			2010	\$0.21
			2009	\$0.04
			2007	\$0.11
			2006	\$0.01
			2005	\$0.01
			2000	\$0.01
			1985	\$0.19
			1984	\$0.23
			1983	\$0.18
	60-6004-27102	Interest Revenue	2018	\$3.91
			2017	\$3.72
			2016	\$4.76
			2015	\$5.88
			2014	\$0.68
			2013	\$0.76
			2012	\$0.19
			2011	\$0.18
			2010	\$0.13
			2009	\$0.02
			2007	\$0.10
			2006	\$0.01
			2005	\$0.01
			2000	\$0.01
			1985	\$0.71
			1984	\$0.73
			1983	\$0.54
	60-6004-27103	Refund Interest Revenue	2019	(\$5.62)
			Fund Total:	\$570.94



District Fund Account Description Year **Period Revenue** \$570.94 **District Total:** 2019 Totals by Year: (\$5.62)2018 \$473.89 2017 \$36.14 2016 \$29.04 2015 \$39.26 2014 \$2.68 2013 (\$3.21)2012 (\$5.02) 2011 \$0.53 2010 \$0.34 2009 \$0.06 2007 \$0.21 2006 \$0.02 2005 \$0.02 2000 \$0.02 1985 \$0.90

\$0.96

\$0.72

1984

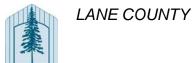
1983



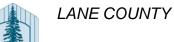
District Fund	Account	Description	Year	Period Revenue
COBURG RURAI	FIRE PROTECTION DISTRICT			
60-6008				
	60-6008-27101	Revenue	2018	\$2,123.05
			2017	\$122.82
			2016	\$92.42
			2015	\$128.00
			2014	\$7.50
			2013	(\$13.74)
			2012	(\$19.82)
			2011	\$1.38
			2010	\$0.85
			2009	\$0.15
			2008	\$0.01
			2007	\$0.51
			2006	\$0.04
			2005	\$0.03
			2000	\$0.03
			1985	\$0.45
			1984	\$0.44
			1983	\$0.34
	60-6008-27102	Interest Revenue	2018	\$17.78
			2017	\$14.13
			2016	\$18.02
			2015	\$22.65
			2014	\$2.59
			2013	\$2.56
			2012	\$0.76
			2011	\$0.73
			2010	\$0.52
			2009	\$0.10
			2008	\$0.01
			2007	\$0.41
			2006	\$0.03
			2005	\$0.03
			2000	\$0.04
			1985	\$2.53
			1984	\$2.61
			1983	\$1.92
	60-6008-27103	Refund Interest Revenue	2019	(\$19.57)
			Fund Total:	\$2,512.31
62-6008				
	62-6008-27101	Revenue	2017	\$15.69
			2016	\$10.52
			2015	\$14.95
			2014	\$1.10
			2013	(\$2.35)
			2012	(\$3.71)
			2011	\$0.25
			2010	\$0.16
			2009	\$0.03
			2007	\$0.10
			2006	\$0.01
			2005	\$0.01



District Fund	d Account	Description	Year	Period Revenue
	62-6008-27102	Interest Revenue	2017	\$1.81
			2016	\$2.04
			2015	\$2.64
			2014	\$0.38
			2013	\$0.43
			2012	\$0.14
			2011	\$0.14
			2010	\$0.10
			2009	\$0.02
			2007	\$0.09
			2006	\$0.01
			2005	\$0.01
			1985	\$0.21
			1984	\$0.22
	62-6008-27103	Defined Interest Devenue	1983	\$0.16
	02-0006-27 103	Refund Interest Revenue	2019	(\$3.24)
			Fund Total:	\$41.92
			District Total:	\$2,554.23
			Totals by Year: 2019	(\$22.81)
			2018	\$2,140.83
			2017	\$154.45
			2016	\$123.00
			2015	\$168.24
			2014	\$11.57
			2013	(\$13.10)
			2012	(\$22.63)
			2011	\$2.50
			2010	\$1.63
			2009	\$0.30
			2008	\$0.02
			2007	\$1.11
			2006	\$0.09
			2005	\$0.08
			2000	\$0.07
			1985	\$3.19
			1984	\$3.27
			1983	\$2.42



District Fund	Account	Description	Year	Period Revenue
CRESWELL RUR	AL FIRE PROTECTION DISTRICT			
60-6012	2 CRESWELL RFPD			
	60-6012-27101	Revenue	2000	\$0.03
			1985	\$0.36
			1984	\$0.34
			1983	\$0.26
	60-6012-27102	Interest Revenue	2000	\$0.04
			1985	\$2.78
			1984	\$2.87
			1983	\$2.11
			Fund Total:	\$8.79
			District Total:	\$8.79
			Totals by Year: 2000	\$0.07
			1985	\$3.14
			1984	\$3.21
			1983	\$2.37



District	Fund	Account	Description	Year	Period Revenue
DEXTER	RURAL	FIRE PROTECTION DISTRICT			
	60-602	0 DEXTER RFPD			
		60-6020-27101	Revenue	2018	\$1,174.83
				2017	\$83.30
				2016	\$62.58
				2015	\$87.39
				2014	\$5.26
				2013	(\$10.17)
				2012	(\$13.59)
				2011	\$1.20
				2010	\$0.73
				2009	\$0.12
				2008	\$0.01
				2007	\$0.43
				2006	\$0.02
				2005	\$0.02
				2000	\$0.01
				1985	\$0.35
				1984	\$0.34
				1983	\$0.26
		60-6020-27102	Interest Revenue	2018	\$9.85
				2017	\$9.59
				2016	\$12.21
				2015	\$15.43
				2014	\$1.85
				2013	\$1.90
				2012	\$0.53
				2011	\$0.63
				2010	\$0.43
				2009	\$0.08
				2007	\$0.34
				2006	\$0.02
				2005	\$0.02
				2000	\$0.02
				1985	\$1.49
				1984	\$1.54
				1983	\$1.13
		60-6020-27103	Refund Interest Revenue	2019	(\$14.34)
				Fund Total:	\$1,435.81



District Fund Account Description Year **Period Revenue** \$1,435.81 **District Total:** 2019 (\$14.34) Totals by Year: 2018 \$1,184.68 2017 \$92.89 2016 \$74.79 2015 \$102.82 2014 \$7.11 2013 (\$8.27)2012 (\$13.06) 2011 \$1.83 2010 \$1.16 2009 \$0.20 2008 \$0.01 2007 \$0.77 2006 \$0.04

2005

2000

1985

1984

1983

\$0.04

\$0.03

\$1.84

\$1.88

\$1.39



District	Fund	Account	Description	Year	Period Revenue
EUGENI	E RURAL	FIRE PROTECTION DISTRICT 1			
	60-6028	B EUGENE RFPD 1			
		60-6028-27101	Revenue	2018	\$1,286.84
				2017	\$88.81
				2016	\$67.33
				2015	\$93.52
				2014	\$5.49
				2013	(\$9.91)
				2012	(\$11.38)
				2011	\$0.72
				2010	\$0.43
				2009	\$0.08
				2008	\$0.01
				2007	\$0.34
				2006	\$0.02
				2005	\$0.02
				2000	\$0.02
				1985	\$0.25
				1984	\$0.29
				1983	\$0.23
		60-6028-27102	Interest Revenue	2018	\$10.78
				2017	\$10.18
				2016	\$13.17
				2015	\$16.59
				2014	\$1.92
				2013	\$1.87
				2012	\$0.43
				2011	\$0.38
				2010	\$0.25
				2009	\$0.06
				2007	\$0.29
				2006	\$0.02
				2005	\$0.02
				2000	\$0.03
				1985	\$1.87
				1984	\$1.93
				1983	\$1.42
		60-6028-27103	Refund Interest Revenue	2019	(\$14.03)
				Fund Total:	\$1,570.29



District Fund Account Description Year **Period Revenue** \$1,570.29 **District Total:** Totals by Year: 2019 (\$14.03) 2018 \$1,297.62 2017 \$98.99 2016 \$80.50 2015 \$110.11 2014 \$7.41 2013 (\$8.04)2012 (\$10.95) 2011 \$1.10 2010 \$0.68 2009 \$0.14 2008 \$0.01 2007 \$0.63 2006 \$0.04 2005 \$0.04 2000 \$0.05 1985 \$2.12

1984

1983

\$2.22

\$1.65



District Fund	Account	Description	Year	Period Revenue
GOSHEN RURAL F	FIRE PROTECTION DISTRICT			
60-6032	GOSHEN RFPD			
(60-6032-27101	Revenue	2018	\$2,241.20
			2017	\$157.02
			2016	\$120.38
			2015	\$166.74
			2014	\$10.07
			2013	(\$19.60)
			2012	(\$26.13)
			2011	\$1.38
			2010	\$0.84
			2009	\$0.14
			2008	\$0.01
			2007	\$0.51
			2006	\$0.03
			2005	\$0.03
			2000	\$0.03
			1985	\$0.96
			1984	\$0.96
			1983	\$0.68
(60-6032-27102	Interest Revenue	2018	\$18.78
			2017	\$18.00
			2016	\$23.49
			2015	\$29.52
			2014	\$3.50
			2013	\$3.67
			2012	\$1.00
			2011	\$0.73
			2010	\$0.50
			2009	\$0.10
			2008	\$0.01
			2007	\$0.41
			2006	\$0.03
			2005	\$0.03
			2000	\$0.04
			1985	\$2.59
			1984	\$2.67
			1983	\$1.96
(60-6032-27103	Refund Interest Revenue	2019	(\$27.71)
			Fund Total:	\$2,734.57



District Fund **Period Revenue** Account Description Year \$2,734.57 **District Total:** 2019 (\$27.71) Totals by Year: 2018 \$2,259.98 2017 \$175.02 2016 \$143.87 2015 \$196.26 2014 \$13.57 2013 (\$15.93)2012 (\$25.13) 2011 \$2.11 2010 \$1.34 2009 \$0.24 2008 \$0.02 2007 \$0.92 2006 \$0.06 2005 \$0.06 2000 \$0.07

1985

1984

1983

\$3.55

\$3.63

\$2.64

Page 2





District	Fund	Account	Description	Year	Period Revenue
HAZELD	ELL RU	RAL FIRE PROTECTION DISTRICT			
	60-6034	4 HAZELDELL RFPD			
		1	Revenue	2018	\$525.93
				2017	\$36.89
				2016	\$27.91
				2015	\$38.67
				2014	\$1.55
				2013	(\$4.49)
				2012	(\$6.05)
				2011	\$0.44
				2010	\$0.25
				2009	\$0.04
				2007	\$0.15
				2006	\$0.01
				2005	\$0.01
		60-6034-27102	Interest Revenue	2018	\$4.42
				2017	\$4.23
				2016	\$5.41
				2015	\$6.81
				2014	\$0.52
				2013	\$0.84
				2012	\$0.23
				2011	\$0.22
				2010	\$0.16
				2009	\$0.03
				2007	\$0.11
				2006	\$0.01
				2005	\$0.01
		60-6034-27103	Refund Interest Revenue	2019	(\$6.35)
				Fund Total:	\$637.96
				District Total:	\$637.96
				Totals by Year: 2019	(\$6.35)
				2018	\$530.35
				2017	\$41.12
				2016	\$33.32
				2015	\$45.48
				2014	\$2.07
				2013	(\$3.65)
				2012	(\$5.82)
				2012	\$0.66
				2010	\$0.41
				2009	\$0.07
				2007	\$0.26
				2006	\$0.02
				2005	\$0.02

Run: 4/1/2019 11:04:38 AM



District Fun	d Account	Description	Year	Period Revenue
JUNCTION C	ITY RURAL FIRE PROTECTION DIST			
60-6	6036 JUNCTION CITY RFPD			
	60-6036-27101	Revenue	2018	\$4,401.93
			2017	\$302.54
			2016	\$227.43
			2015	\$319.62
			2014	\$23.77
			2013	(\$46.03)
			2012	(\$63.25)
			2011	\$3.03
			2010	\$1.81
			2009	\$0.33
			2008	\$0.02
			2007	\$1.19
			2006	\$0.08
			2005	\$0.08
			2000	\$0.02
			1985	\$0.37
			1984	\$0.47
			1983	\$0.28
	60-6036-27102	Interest Revenue	2018	\$36.92
			2017	\$34.72
			2016	\$44.45
			2015	\$56.55
			2014	\$8.25
			2013	\$8.63
			2012	\$2.42
			2011	\$1.61
			2010	\$1.09
			2009	\$0.21
			2008	\$0.02
			2007	\$0.97
			2006	\$0.07
			2005	\$0.08
			2000	\$0.03
			1985	\$2.28
			1984	\$2.35
			1983	\$1.73
	60-6036-27103	Refund Interest Revenue	2019	(\$64.71)
			Fund Total:	\$5,311.36



District Fund Account Description Year **Period Revenue** \$5,311.36 **District Total:** (\$64.71) 2019 Totals by Year: 2018 \$4,438.85 2017 \$337.26 2016 \$271.88 2015 \$376.17 2014 \$32.02 2013 (\$37.40)2012 (\$60.83) 2011 \$4.64 2010 \$2.90 2009 \$0.54 2008 \$0.04 2007 \$2.16 2006 \$0.15 2005 \$0.16 2000 \$0.05

1985

1984

1983

\$2.65

\$2.82

\$2.01



District	Fund	Account	Description	Year	Period Revenue
LAKE C	REEK RI	JRAL FIRE PROTECTION DIST			
	60-603	9 LAKE CREEK RFPD			
		60-6039-27101	Revenue	2018	\$391.11
				2017	\$28.01
				2016	\$21.68
				2015	\$30.67
				2014	\$1.81
				2013	(\$3.43)
				2012	(\$4.80)
				2011	\$0.31
				2010	\$0.19
				2009	\$0.03
				2007	\$0.10
				2006	\$0.01
				2005	\$0.01
				2000	\$0.01
				1985	\$0.13
				1984	\$0.14
				1983	\$0.11
		60-6039-27102	Interest Revenue	2018	\$3.27
				2017	\$3.23
				2016	\$4.25
				2015	\$5.43
				2014	\$0.62
				2013	\$0.63
				2012	\$0.17
				2011	\$0.17
				2010	\$0.12
				2009	\$0.02
				2007	\$0.09
				2006	\$0.01
				2005	\$0.01
				2000	\$0.01
				1985	\$0.70
				1984	\$0.72
				1983	\$0.53
		60-6039-27103	Refund Interest Revenue	2019	(\$4.81)
				Fund Total:	\$481.26



District Fund **Period Revenue** Account Description Year \$481.26 **District Total:** 2019 Totals by Year: (\$4.81) 2018 \$394.38 2017 \$31.24 2016 \$25.93 2015 \$36.10 2014 \$2.43 2013 (\$2.80)2012 (\$4.63)2011 \$0.48 2010 \$0.31 2009 \$0.05 2007 \$0.19 2006 \$0.02 2005 \$0.02 2000 \$0.02 1985 \$0.83

\$0.86

\$0.64

1984

1983



LANE COUNTY

LANE FIRE	0-6030				
60					
		LANE COUNTY FIRE DISTRICT #1			
		60-6030-27101	Revenue	2016	\$466.78
				2015	\$647.78
				2014	\$39.32
				2013	(\$75.28)
				2012	(\$99.59)
				2011	\$7.05
				2010	\$4.25
				2009	\$0.73
				2008	\$0.05
				2007	\$2.40
				2006	\$0.17
				2005	\$0.16
				2000	\$0.13
				1985	\$2.88
				1984	\$2.89
				1983	\$1.37
		60-6030-27102	Interest Revenue	2016	\$91.16
				2015	\$114.55
				2014	\$13.64
				2013	\$14.13
				2012	\$3.82
				2011	\$3.70
				2010	\$2.53
				2009	\$0.48
				2008	\$0.04
				2007	\$1.96
				2006	\$0.15
				2005	\$0.15
				2000	\$0.17
				1985	\$12.64
				1984	\$13.04
				1983	\$9.58
		60-6030-27103	Refund Interest Revenue	2019	(\$104.20)
				Fund Total:	\$1,178.63
60	0-6040	LANE FIRE AUTHORITY	_		A
		60-6040-27101	Revenue	2018	\$15,530.85
				2017	\$1,087.47
				2016	\$345.66
				2015	\$475.70
				2014	\$26.72
				2013	(\$52.28)
				2012	(\$68.39)
				2011	\$4.75
				2010	\$2.94
				2009	\$0.52
				2008	\$0.03
				2007	\$1.70
				2006	\$0.12
				2005	\$0.12
				2000	\$0.10
				1985	\$2.65





Fund Revenue Distribution For Period

From 03-01-2019 To 03-31-2019

District Fund	Account	Description	Year	Period Revenue
	60-6040-27101	Revenue	1984	\$2.53
			1983	\$1.85
	60-6040-27102	Interest Revenue	2018	\$130.24
			2017	\$124.79
			2016	\$67.53
			2015	\$84.10
			2014	\$9.31
			2013 2012	\$9.82 \$2.63
			2012	\$2.50
			2010	\$1.75
			2009	\$0.34
			2008	\$0.03
			2007	\$1.38
			2006	\$0.11
			2005	\$0.11
			2000	\$0.13
			1985	\$9.72
			1984	\$10.03
			1983	\$7.37
	60-6040-27103	Refund Interest Revenue	2019	(\$76.33)
				(\$7.0.00)
			Fund Total:	\$17,748.60
			Fund Total:	\$17,748.60 \$18,927.23
			Fund Total: District Total:	\$17,748.60 \$18,927.23
			Fund Total: District Total: Totals by Year: 2019	\$17,748.60 \$18,927.23 (\$180.53)
			Fund Total: District Total: Totals by Year: 2019 2018	\$17,748.60 \$18,927.23 (\$180.53) \$15,661.09
			Fund Total: District Total: Totals by Year: 2019 2018 2017	\$17,748.60 \$18,927.23 (\$180.53) \$15,661.09 \$1,212.26
			Fund Total: District Total: Totals by Year: 2019 2018 2017 2016	\$17,748.60 \$18,927.23 (\$180.53) \$15,661.09 \$1,212.26 \$971.13
			Fund Total: District Total: Totals by Year: 2019 2018 2017 2016 2015	\$17,748.60 \$18,927.23 (\$180.53) \$15,661.09 \$1,212.26 \$971.13 \$1,322.13 \$88.99
			Fund Total: District Total: Totals by Year: 2019 2018 2017 2016 2015 2014	\$17,748.60 \$18,927.23 (\$180.53) \$15,661.09 \$1,212.26 \$971.13 \$1,322.13 \$88.99 (\$103.61)
			Fund Total: District Total: Totals by Year: 2019 2018 2017 2016 2015 2014 2013	\$17,748.60 \$18,927.23 (\$180.53) \$15,661.09 \$1,212.26 \$971.13 \$1,322.13 \$88.99 (\$103.61)
			Fund Total: District Total: 2019 2018 2017 2016 2015 2014 2013 2012	\$17,748.60 \$18,927.23 (\$180.53) \$15,661.09 \$1,212.26 \$971.13 \$1,322.13 \$88.99 (\$103.61) (\$161.53)
			Fund Total: District Total: 2019 2018 2017 2016 2015 2014 2013 2012 2011	\$17,748.60 \$18,927.23 (\$180.53) \$15,661.09 \$1,212.26 \$971.13 \$1,322.13 \$88.99 (\$103.61) (\$161.53) \$18.00
			Fund Total: District Total: 2019 2018 2017 2016 2015 2014 2013 2012 2011 2010 2009	\$17,748.60 \$18,927.23 (\$180.53) \$15,661.09 \$1,212.26 \$971.13 \$1,322.13 \$88.99 (\$103.61) (\$161.53) \$18.00 \$11.47 \$2.07
			Fund Total: District Total: 2019 2018 2017 2016 2015 2014 2013 2012 2011 2010	\$17,748.60 \$18,927.23 (\$180.53) \$15,661.09 \$1,212.26 \$971.13 \$1,322.13 \$88.99 (\$103.61) (\$161.53) \$18.00 \$11.47 \$2.07
			Fund Total: District Total: 2019 2018 2017 2016 2015 2014 2013 2012 2011 2010 2009 2008	\$17,748.60 \$18,927.23 (\$180.53) \$15,661.09 \$1,212.26 \$971.13 \$1,322.13 \$88.99 (\$103.61) (\$161.53) \$18.00 \$11.47 \$2.07 \$0.15
			Fund Total: District Total: 2019 2018 2017 2016 2015 2014 2013 2012 2011 2010 2009 2008 2007	\$17,748.60 \$18,927.23 (\$180.53) \$15,661.09 \$1,212.26 \$971.13 \$1,322.13 \$88.99 (\$103.61) (\$161.53) \$18.00 \$11.47 \$2.07 \$0.15 \$7.44
			Fund Total: District Total: Totals by Year: 2019 2018 2017 2016 2015 2014 2013 2012 2011 2010 2009 2008 2007 2006 2005	\$17,748.60 \$18,927.23 (\$180.53) \$15,661.09 \$1,212.26 \$971.13 \$1,322.13 \$88.99 (\$103.61) (\$161.53) \$18.00 \$11.47 \$2.07 \$0.15 \$7.44 \$0.55 \$0.54
			Fund Total: District Total: 2019 2018 2017 2016 2015 2014 2013 2012 2011 2010 2009 2008 2007 2006 2005 2000	\$17,748.60 \$18,927.23 (\$180.53) \$15,661.09 \$1,212.26 \$971.13 \$1,322.13 \$88.99 (\$103.61) (\$161.53) \$18.00 \$11.47 \$2.07 \$0.15 \$7.44 \$0.55 \$0.54 \$0.53
			Fund Total: District Total: Totals by Year: 2019 2018 2017 2016 2015 2014 2013 2012 2011 2010 2009 2008 2007 2006 2005	\$17,748.60 \$18,927.23 (\$180.53) \$15,661.09 \$1,212.26 \$971.13 \$1,322.13 \$88.99 (\$103.61) (\$161.53) \$18.00 \$11.47 \$2.07 \$0.15 \$7.44 \$0.55 \$0.54



District	Fund	Account	Description	Year	Period Revenue
LORANI	E RURAL	FIRE PROTECTION DISTRICT			
	60-604	2 LORANE RFPD			
		60-6042-27101	Revenue	2018	\$359.49
				2017	\$25.05
				2016	\$21.58
				2015	\$30.38
				2014	\$1.87
				2013	(\$3.63)
				2012	(\$4.86)
				2011	\$0.37
				2010	\$0.22
				2009	\$0.04
				2007	\$0.19
				2006	\$0.01
				2005	\$0.01
				2000	\$0.01
				1985	\$0.13
				1984	\$0.12
				1983	\$0.08
		60-6042-27102	Interest Revenue	2018	\$3.02
				2017	\$2.87
				2016	\$4.22
				2015	\$5.38
				2014	\$0.64
				2013	\$0.68
				2012	\$0.18
				2011	\$0.20
				2010	\$0.13
				2009	\$0.03
				2007	\$0.15
				2006	\$0.01
				2005	\$0.01
				2000	\$0.01
				1985	\$0.89
				1984	\$0.91
				1983	\$0.67
		60-6042-27103	Refund Interest Revenue	2019	(\$5.11)
				Fund Total:	\$445.95



District Fund Account Description Year **Period Revenue** \$445.95 **District Total:** (\$5.11) 2019 Totals by Year: 2018 \$362.51 2017 \$27.92 2016 \$25.80 2015 \$35.76 2014 \$2.51 2013 (\$2.95)2012 (\$4.68)2011 \$0.57 2010 \$0.35 2009 \$0.07 2007 \$0.34 2006 \$0.02 2005 \$0.02 2000 \$0.02 1985 \$1.02

\$1.03

\$0.75

1984

1983



District	Fund	Account	Description	Year	Period Revenue
LOWELI	L RURAL	FIRE PROTECTION DISTRICT			
	60-604	LOWELL RFPD			
	60-6044-27101	60-6044-27101	Revenue	2018	\$1,605.91
				2017	\$112.16
				2016	\$84.11
				2015	\$115.70
				2014	\$6.98
				2013	(\$13.41)
				2012	(\$18.46)
				2011	\$1.30
				2010	\$0.85
				2009	\$0.15
				2008	\$0.01
				2007	\$0.52
				2006	\$0.04
				2005	\$0.04
				2000	\$0.02
				1985	\$0.33
				1984	\$0.31
				1983	\$0.23
		60-6044-27102	Interest Revenue	2018	\$13.49
				2017	\$12.89
				2016	\$16.42
				2015	\$20.45
				2014	\$2.41
				2013	\$2.51
				2012	\$0.71
				2011	\$0.67
				2010	\$0.51
				2009	\$0.10
				2008	\$0.01
				2007	\$0.43
				2006	\$0.03
				2005	\$0.03
				2000	\$0.03
				1985	\$2.27
				1984	\$2.35
				1983	\$1.72
		60-6044-27103	Refund Interest Revenue	2019	(\$18.96)
				Fund Total:	\$1,954.86



District Fund Account Description Year **Period Revenue District Total:** \$1,954.86 2019 Totals by Year: (\$18.96)2018 \$1,619.40 2017 \$125.05 2016 \$100.53 2015 \$136.15 2014 \$9.39 2013 (\$10.90)2012 (\$17.75) 2011 \$1.97 2010 \$1.36 2009 \$0.25 2008 \$0.02 2007 \$0.95 2006 \$0.07 2005 \$0.07

2000

1985

1984

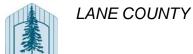
1983

\$0.05

\$2.60

\$2.66

\$1.95



	Fund	Account	Description	Year	Period Revenue
MAPLE	TON FIRE	DEPARTMENT			
	60-606	0 MAPLETON FIRE DISTRICT			
		60-6060-27101	Revenue	2018	\$304.29
				2017	\$31.51
				2016	\$24.32
				2015	\$33.38
				2014	\$1.96
				2013	(\$3.92)
				2012	(\$5.33)
				2011	\$0.37
				2010	\$0.22
				2009	\$0.04
				2007	\$0.13
				2006	\$0.01
				2005	\$0.01
				2000	\$0.01
				1985	\$0.09
				1984	\$0.09
				1983	\$0.06
		60-6060-27102	Interest Revenue	2018	\$2.55
				2017	\$3.63
				2016	\$4.76
				2015	\$5.88
				2014	\$0.67
				2013	\$0.73
				2012	\$0.20
				2011	\$0.20
				2010	\$0.13
				2009	\$0.03
				2007	\$0.11
				2006	\$0.01
				2005	\$0.01
				2000	\$0.01
				1985	\$0.58
				1984	\$0.59
				1983	\$0.44
		60-6060-27103	Refund Interest Revenue	2019	(\$5.48)
				Fund Total:	\$402.29



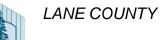
District Fund Account Description Year **Period Revenue** \$402.29 **District Total:** 2019 Totals by Year: (\$5.48)2018 \$306.84 2017 \$35.14 2016 \$29.08 2015 \$39.26 2014 \$2.63 2013 (\$3.19)2012 (\$5.13) 2011 \$0.57 2010 \$0.35 2009 \$0.07 2007 \$0.24 2006 \$0.02 2005 \$0.02 2000 \$0.02 1985 \$0.67

\$0.68

\$0.50

1984

1983



District	Fund	Account	Description	Year	Period Revenue
MCKEN	ZIE RUR	AL FIRE PROTECTION DISTRICT			
	60-6072	MCKENZIE RFPD			
		60-6072-27101	Revenue	2018	\$4,893.56
				2017	\$341.54
				2016	\$259.66
				2015	\$360.41
				2014	\$21.85
				2013	(\$42.34)
				2012	(\$56.35)
				2011	\$3.98
				2010	\$2.37
				2009	\$0.46
				2008	\$0.03
				2007	\$1.53
				2006	\$0.11
				2005	\$0.10
				2000	\$0.09
				1985	\$1.34
				1984	\$1.32
				1983	\$0.98
		60-6072-27102	Interest Revenue	2018	\$41.04
				2017	\$39.21
				2016	\$50.71
				2015	\$63.74
				2014	\$7.64
				2013	\$7.95
				2012	\$2.16
				2011	\$2.10
				2010	\$1.41
				2009	\$0.30
				2008	\$0.03
				2007	\$1.25
				2006	\$0.10
				2005	\$0.10
				2000	\$0.11
				1985	\$5.97
				1984	\$6.16
				1983	\$4.53
		60-6072-27103	Refund Interest Revenue	2019	(\$59.82)
				Fund Total:	\$5,965.33
	62-6072	MCKENZIE RFPD - BOND			
		62-6072-27102	Interest Revenue	1985	\$0.26
				1984	\$0.27
				1983	\$0.20
				Fund Total:	\$0.73



District Fund Account Description Year **Period Revenue District Total:** \$5,966.06 2019 (\$59.82) Totals by Year: 2018 \$4,934.60 2017 \$380.75 2016 \$310.37 2015 \$424.15 2014 \$29.49 2013 (\$34.39)2012 (\$54.19) 2011 \$6.08 2010 \$3.78 2009 \$0.76 2008 \$0.06 2007 \$2.78 2006 \$0.21

2005

2000

1985

1984

1983

\$0.20

\$0.20

\$7.57

\$7.75

\$5.71



District Fund Acco	ount	Description	Year	Period Revenue
MOHAWK VALLEY RU	RAL FIRE PROTECTION DIS	г		
60-6045 MG	HAWK VALLEY RFPD			
	045-27101	Revenue	2018	\$2,622.11
			2017	\$150.45
			2016	\$113.11
			2015	\$156.12
			2014	\$9.44
			2013	(\$17.99)
			2012	(\$23.92)
			2011	\$1.67
			2010	\$1.00
			2009	\$0.17
			2008	\$0.01
			2007	\$0.73
			2006	\$0.05
			2005	\$0.05
			2000	\$0.05
			1985	\$0.97
			1984	\$0.97
			1983	\$0.75
60-6	045-27102	Interest Revenue	2018	\$21.98
			2017	\$17.25
			2016	\$22.10
			2015	\$27.60
			2014	\$3.28
			2013	\$3.37
			2012	\$0.93
			2011	\$0.89
			2010	\$0.60
			2009	\$0.11
			2008	\$0.01
			2007	\$0.58
			2006	\$0.05
			2005	\$0.05
			2000	\$0.06
			1985	\$3.14
			1984	\$3.24
			1983	\$2.38
60-6	045-27103	Refund Interest Revenue	2019	(\$25.52)
			Fund Total:	\$3,097.84



District Fund Account Description Year **Period Revenue** \$3,097.84 **District Total:** 2019 (\$25.52) Totals by Year: 2018 \$2,644.09 2017 \$167.70 2016 \$135.21 2015 \$183.72 2014 \$12.72 2013 (\$14.62)2012 (\$22.99) 2011 \$2.56 2010 \$1.60 2009 \$0.28 2008 \$0.02 2007 \$1.31 2006 \$0.10 2005 \$0.10 2000 \$0.11

\$4.11

\$4.21

\$3.13

1985

1984

1983



District	Fund	Account	Description		Year	Period Revenue
MONRO	E RURAL	FIRE PROTECTION DISTRICT 5J				
	60-6046	MONROE RFPD				
		60-6046-27101	Revenue		2018	\$104.07
					2017	\$7.23
					2016	\$5.65
					2015	\$7.92
					2014	\$0.47
					2013	(\$0.93)
					2012	(\$1.20)
					2011	\$0.08
					2010	\$0.05
					2009	\$0.01
					2007	\$0.02
					1985	\$0.02
					1984	\$0.02
					1983	\$0.02
		60-6046-27102	Interest Revenue		2018	\$0.86
					2017	\$0.84
					2016	\$1.10
					2015	\$1.41
					2014	\$0.16
					2013	\$0.17
					2012	\$0.04
					2011	\$0.04
					2010	\$0.03
					2009	\$0.01
					2007	\$0.02
					1985	\$0.23
					1984	\$0.24
					1983	\$0.17
		60-6046-27103	Refund Interest Revenue		2019	(\$1.27)
				Fund	l Total:	\$127.48
				District	t Total:	\$127.48
				Totals by Year:	2019	(\$1.27)
					2018	\$104.93
					2017	\$8.07
					2016	\$6.75
					2015	\$9.33
					2014	\$0.63
					2013	(\$0.76)
					2012	(\$1.16)
					2011	\$0.12
					2010	\$0.08
					2009	\$0.08 \$0.02
					2007	\$0.04 \$0.25
					1985	\$0.25
					1984	\$0.26
					1983	\$0.19



LANE COUNTY

District Fund	Account	Description	Year	Period Revenue
OREGON DEPT.	OF FORESTRY			
55-0000	OREGON DEPT. OF FORESTRY			
	55-0000-27101	Revenue	2018	\$953.15
			2017	\$52.90
			2016	\$40.56
			2015	\$56.53
			2014	\$3.62
			2013	(\$7.75)
			2012	(\$10.36)
			2011	\$0.68
			2010	\$0.39
			2009	\$0.07
			2008	\$0.01
			2007	\$0.24
			2006	\$0.02
			2005	\$0.02
			2000	\$0.01
			1985	\$1.55
			1984	\$1.53
			1983	\$1.18
	55-0000-27102	Interest Revenue	2018	\$7.99
			2017	\$6.06
			2016	\$7.93
			2015	\$10.00
			2014	\$1.26
			2013	\$1.47
			2012	\$0.40
			2011	\$0.37
			2010	\$0.23
			2009	\$0.05
			2007	\$0.20
			2006	\$0.02
			2005	\$0.02
			2000	\$0.02
			1985	\$9.90
			1984	\$10.21
			1983	\$7.51
	55-0000-27103	Refund Interest Revenue	2019	(\$10.90)
			Fund Total:	\$1,147.09
55-0001		_		*
	55-0001-27101	Revenue	2018	\$1,153.65
			2017	\$54.73
			2016	\$42.73
			2015	\$61.18
			2014	\$3.82
			2013	(\$7.71)
			2012	(\$10.46)
			2011	\$0.74
			2010	\$0.45
			2009	\$0.08
			2008	\$0.01
			2007	\$0.23
			2006	\$0.02





District	Fund	Account	Description	Year	Period Revenue
		55-0001-27101	Revenue	2005	\$0.02
		55-0001-27102	Interest Revenue	2018	\$9.68
				2017	\$6.25
				2016	\$8.36
				2015	\$10.82
				2014	\$1.35
				2013	\$1.46
				2012	\$0.40
				2011	\$0.39
				2010	\$0.27
				2009	\$0.05
				2007	\$0.19
				2006	\$0.02
			5.4.44	2005	\$0.02
		55-0001-27103	Refund Interest Revenue	2019	(\$10.91)
	FF 000			Fund Total:	\$1,327.84
	55-0002	OREGON DEPT. OF FORESTRY 55-0002-27101	Revenue	2018	\$1,393.08
		00 0002 27 101	rtorondo	2017	\$109.54
				2016	\$81.97
				2015	\$112.95
				2013	\$7.13
				2013	(\$13.89)
				2012	(\$18.08)
				2011	\$1.27
				2010	\$0.75
				2009	\$0.14
				2008	\$0.01
				2007	\$0.46
				2006	\$0.03
				2005	\$0.03
				2000	\$0.03
		55-0002-27102	Interest Revenue	2018	\$11.67
				2017	\$12.56
				2016	\$16.02
				2015	\$19.95
				2014	\$2.46
				2013	\$2.60
				2012	\$0.70
				2011	\$0.66
				2010	\$0.43
				2009	\$0.09
				2008	\$0.01
				2008	\$0.36
				2007	\$0.03
				2005	\$0.03
		55-0002-27103	Refund Interest Revenue	2000 2019	\$0.04 (\$19.61)
		33 0002 27 103	Refails interest Revenue		
	55-0003	OREGON DEPT. OF FORESTRY		Fund Total:	\$1,723.42
		55-0003-27101	Revenue	2018	\$1,847.77
				2017	\$134.74
				2016	\$105.41

Run: 4/1/2019 11:04:38 AM





District F	und	Account	Description	Year	Period Revenue
_	·	55-0003-27101	Revenue	2015	\$143.46
				2014	\$8.73
				2013	(\$17.38)
				2012	(\$23.55)
				2011	\$1.67
				2010	\$1.03
				2009	\$0.18
				2008	\$0.02
				2007	\$0.51
				2006	\$0.04
				2005	\$0.04
		55-0003-27102	Interest Revenue	2018	\$15.50
				2017	\$15.48
				2016	\$20.61
				2015 2014	\$25.33 \$3.03
				2013	\$3.03 \$3.25
				2013	\$0.90
				2012	\$0.88
				2010	\$0.61
				2009	\$0.12
				2008	\$0.01
				2007	\$0.42
				2006	\$0.03
				2005	\$0.03
		55-0003-27103	Refund Interest Revenue	2019	(\$24.51)
				Fund Total:	\$2,264.36
				District Total:	\$6,462.71
				Totals by Year: 2019	(\$65.93)
				2018	\$5,392.49
				2017	\$392.26
				2016	\$323.59
				2015	\$440.22
				2014	\$31.40
				2013	(\$37.95)
				2012	(\$60.05)
				2011	\$6.66
				2010	\$4.16
				2009	\$0.78
				2008	\$0.07
				2007	\$2.61
				2007	\$0.21
				2005	\$0.21
				2000	\$0.10
				1985	\$11.45
				1984	\$11.74
				1983	\$8.69



District Fund	Account	Description	Year	Period Revenue
PLEASANT HIL	L RURAL FIRE PROTECTION DIS	ST		
60-60	48 PLEASANT HILL RFPD			
	60-6048-27101	Revenue	2018	\$1,316.04
			2017	\$93.93
			2016	\$70.56
			2015	\$98.25
			2014	\$5.87
			2013	(\$11.51)
			2012	(\$15.07)
			2011	\$1.03
			2010	\$0.62
			2009	\$0.10
			2008	\$0.01
			2007	\$0.34
			2006	\$0.02
			2005	\$0.02
			2000	\$0.02
			1985	\$0.65
			1984	\$0.63
			1983	\$0.44
	60-6048-27102	Interest Revenue	2018	\$11.03
			2017	\$10.78
			2016	\$13.79
			2015	\$17.39
			2014	\$2.04
			2013	\$2.15
			2012	\$0.58
			2011	\$0.55
			2010	\$0.37
			2009	\$0.07
			2007	\$0.29
			2006	\$0.02
			2005	\$0.02
			2000	\$0.03
			1985	\$2.07
			1984	\$2.14
			1983	\$1.57
	60-6048-27103	Refund Interest Revenue	2019	(\$16.25)
			Fund Total:	\$1,610.59



District Fund Account Description Year **Period Revenue** \$1,610.59 **District Total:** 2019 (\$16.25) Totals by Year: 2018 \$1,327.07 2017 \$104.71 2016 \$84.35 2015 \$115.64 2014 \$7.91 2013 (\$9.36)2012 (\$14.49) 2011 \$1.58 2010 \$0.99 2009 \$0.17 2008 \$0.01 2007 \$0.63 2006 \$0.04 2005 \$0.04 2000 \$0.05

1985

1984

1983

\$2.72

\$2.77

\$2.01



District Fu	nd Account	Description	Year	Period Revenue
SANTA CLAI	RA RURAL FIRE PROTECTION DIS	ST		
60-	6052 SANTA CLARA RFPD			
	60-6052-27101	Revenue	2018	\$3,515.06
			2017	\$246.28
			2016	\$187.73
			2015	\$261.36
			2014	\$11.14
			2013	(\$34.29)
			2012	(\$45.11)
			2011	\$3.17
			2010	\$1.93
			2009	\$0.33
			2008	\$0.01
			2007	\$0.72
			2006	\$0.05
			2005	\$0.05
			2000	\$0.05
			1985	\$1.51
			1984	\$1.42
			1983	\$0.74
	60-6052-27102	Interest Revenue	2018	\$29.51
			2017	\$28.28
			2016	\$36.69
			2015	\$46.20
			2014	\$3.87
			2013	\$6.44
			2012	\$1.73
			2011	\$1.67
			2010	\$1.15
			2009	\$0.22
			2008	\$0.01
			2007	\$0.57
			2006	\$0.05
			2005	\$0.05
			2000	\$0.06
			1985	\$4.88
			1984	\$5.04
			1983	\$3.70
	60-6052-27103	Refund Interest Revenue	2019	(\$48.27)
			Fund Total:	\$4,274.00



District Fund Account Description Year **Period Revenue** \$4,274.00 **District Total:** 2019 (\$48.27) Totals by Year: 2018 \$3,544.57 2017 \$274.56 2016 \$224.42 2015 \$307.56 2014 \$15.01 2013 (\$27.85)2012 (\$43.38) 2011 \$4.84 2010 \$3.08 2009 \$0.55 2008 \$0.02 2007 \$1.29 2006 \$0.10

2005

2000

1985

1984

1983

\$0.10

\$0.11

\$6.39

\$6.46

\$4.44



District	Fund	Account	Description	Year	Period Revenue
SIUSLA	W VALLE	Y FIRE & RESCUE			
	60-6056	SIUSLAW VALLEY FIRE & RESCUE			
		60-6056-27101	Revenue	2018	\$6,519.96
				2017	\$451.56
				2016	\$343.74
				2015	\$479.48
				2014	\$29.26
				2013	(\$46.91)
				2012	(\$59.53)
				2011	\$4.17
				2010	\$2.02
				2009	\$0.35
				2008	\$0.02
				2007	\$1.18
				2006	\$0.08
				2005	\$0.08
				2000	\$0.06
				1985	\$0.70
				1984	\$0.67
				1983	\$0.49
		60-6056-27102	Interest Revenue	2018	\$54.69
				2017	\$51.78
				2016	\$67.14
				2015	\$84.79
				2014	\$10.19
				2013	\$8.81
				2012	\$2.28
				2011	\$2.20
				2010	\$1.21
				2009	\$0.23
				2008	\$0.02
				2007	\$0.96
				2006	\$0.07
				2005	\$0.07
				2000	\$0.09
				1985	\$6.70
				1984	\$6.91
				1983	\$5.08
		60-6056-27103	Refund Interest Revenue	2019	(\$66.72)
				Fund Total:	\$7,963.88



District Fund Account Description Year **Period Revenue** \$7,963.88 **District Total:** 2019 (\$66.72) Totals by Year: 2018 \$6,574.65 2017 \$503.34 2016 \$410.88 2015 \$564.27 2014 \$39.45 2013 (\$38.10)2012 (\$57.25) 2011 \$6.37 2010 \$3.23 2009 \$0.58 2008 \$0.04 2007 \$2.14 2006 \$0.15 2005 \$0.15

2000

1985

1984

1983

\$0.15

\$7.40

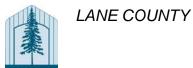
\$7.58

\$5.57

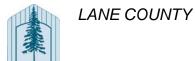




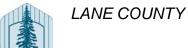
District	Fund	Account	Description		Year	Period Revenue
SOUTH		OUNTY FIRE & RESCU				
	60-6065		JNTY FIRE & RESCUE			
		60-6065-27101	Revenue		2018	\$12,021.51
					2017	\$841.84
					2016	\$636.27
					2015	\$731.14
					2014	\$43.64
					2013	(\$84.25)
					2012	(\$79.17)
					2011	\$5.56
					2010	\$3.33
					2009	\$0.58
					2008	\$0.04
					2007	\$1.91
					2006	\$0.13
			<u>-</u>		2005	\$0.13
		60-6065-27102	Interest Revenue		2018	\$100.87
					2017	\$96.59
					2016	\$124.30
					2015	\$129.30
					2014	\$15.17
					2013	\$15.83
					2012	\$3.04
					2011	\$2.91
					2010	\$1.99
					2009	\$0.38
					2008	\$0.03
					2007	\$1.54
					2006	\$0.12
		00 0005 07400	B (11 (15		2005	\$0.12
		60-6065-27103	Refund Interest Revenue		2019	(\$119.94)
				Fund	l Total:	\$14,494.91
				Distric	t Total:	\$14,494.91
				Totals by Year:	2019	(\$119.94)
					2018	\$12,122.38
					2017	\$938.43
					2016	\$760.57
					2015	\$860.44
					2014	\$58.81
					2013	(\$68.42)
					2012	(\$76.13)
					2011	\$8.47
					2010	\$5.32
					2009	\$0.96
					2009	\$0.90 \$0.07
					2007	\$3.45
					2006	\$0.25
					2005	\$0.25



District	Fund	Account	Description		Year	Period Revenue
SOUTHE	RN LAN	E COUNTY FIRE PROTECTION DIS				
	60-6064	SOUTHERN LANE COUNTY FIRE PRO	DTECTION DISTRICT			
		60-6064-27101	Revenue		2000	\$0.04
					1985	\$1.43
					1984	\$1.51
					1983	\$1.28
		60-6064-27102	Interest Revenue		2000	\$0.05
					1985	\$3.85
					1984	\$3.97
					1983	\$2.92
				Fund	Total:	\$15.05
				District	Total:	\$15.05
				Totals by Year:	2000	\$0.09
					1985	\$5.28
					1984	\$5.48
					1983	\$4.20



District	Fund	Account	Description		Year	Period Revenue
SWISSH	OME DE	ADWOOD RURAL FIRE PROTECTION				
	60-606	8 SWISSHOME DEADWOOD RFPD				
		60-6068-27101	Revenue		2018	\$197.67
					2017	\$13.96
					2016	\$10.60
					2015	\$14.78
					2014	\$0.88
					2013	(\$1.77)
					2012	(\$2.46)
					2011	\$0.17
					2010	\$0.10
					2009	\$0.02
					2007	\$0.06
					1985	\$0.12
					1984	\$0.13
					1983	\$0.09
		60-6068-27102	Interest Revenue		2018	\$1.62
					2017	\$1.59
					2016	\$2.05
					2015	\$2.61
					2014	\$0.31
					2013	\$0.33
					2012	\$0.10
					2011	\$0.08
					2010	\$0.06
					2009	\$0.01
					2007	\$0.04
					2000	\$0.01
					1985	\$0.37 \$0.39
					1984 1983	\$0.39 \$0.28
		60-6068-27103	Refund Interest Revenue		2019	(\$2.49)
		00-0000-27 103	Refund interest Revenue			
					d Total:	\$241.71
				Distric	t Total:	\$241.71
				Totals by Year:	2019	(\$2.49)
					2018	\$199.29
					2017	\$15.55
					2016	\$12.65
					2015	\$17.39
					2014	\$1.19
					2013	(\$1.44)
					2012	(\$2.36)
					2011	\$0.25
					2010	\$0.16
					2009	\$0.03
					2007	\$0.10
					2007	\$0.01
					1985	\$0.49
					1984	\$0.52
					1983	\$0.37



District Fur	d Account	Description	Year	Period Revenue
UPPER MCK	ENZIE RURAL FIRE PROTECT	TION DIS		
60-	075 UPPER MCKENZIE RF	PD		
	60-6075-27101	Revenue	2018	\$787.67
			2017	\$56.39
			2016	\$43.06
			2015	\$60.12
			2014	\$3.69
			2013	(\$7.16)
			2012	(\$6.72)
			2011	\$0.48
			2010	\$0.24
			2009	\$0.04
			2007	\$0.13
			2006	\$0.01
			2005	\$0.01
			2000	\$0.01
			1985	\$0.11
			1984	\$0.11
			1983	\$0.08
	60-6075-27102	Interest Revenue	2018	\$6.63
			2017	\$6.45
			2016	\$8.40
			2015	\$10.68
			2014	\$1.29
			2013	\$1.33
			2012	\$0.26
			2011	\$0.24
			2010	\$0.15
			2009	\$0.03
			2007	\$0.11
			2006	\$0.01
			2005	\$0.01
			2000	\$0.01
			1985	\$0.73
			1984	\$0.76
			1983	\$0.56
	60-6075-27103	Refund Interest Revenue	2019	(\$10.09)
			Fund Total:	\$965.83



District Fund Account Description Year **Period Revenue** \$965.83 **District Total:** 2019 (\$10.09) Totals by Year: 2018 \$794.30 2017 \$62.84 2016 \$51.46 2015 \$70.80 2014 \$4.98 2013 (\$5.83)2012 (\$6.46) 2011 \$0.72 2010 \$0.39 2009 \$0.07 2007 \$0.24 2006 \$0.02 2005 \$0.02 2000 \$0.02 1985 \$0.84

\$0.87

\$0.64

1984

1983



District	Fund	Account	Description	Year	Period Revenue
WILLAK	ENZIE R	URAL FIRE PROTECTION DIST			
	60-6080) WILLAKENZIE RFPD			
		60-6080-27101	Revenue	2018	\$1,914.14
				2017	\$133.81
				2016	\$101.71
				2015	\$142.51
				2014	\$8.76
				2013	(\$17.81)
				2012	(\$23.81)
				2011	\$1.66
				2010	\$1.01
				2009	\$0.17
				2008	\$0.01
				2007	\$0.58
				2006	\$0.04
				2005	\$0.04
				2000	\$0.03
				1985	\$0.61
				1984	\$0.54
				1983	\$0.39
		60-6080-27102	Interest Revenue	2018	\$16.05
				2017	\$15.38
				2016	\$19.86
				2015	\$25.19
				2014	\$3.04
				2013	\$3.33
				2012	\$0.92
				2011	\$0.88
				2010	\$0.60
				2009	\$0.12
				2008	\$0.01
				2007	\$0.48
				2006	\$0.04
				2005	\$0.04
				2000	\$0.03
				1985	\$3.99
				1984	\$4.11
				1983	\$3.02
		60-6080-27103	Refund Interest Revenue	2019	(\$25.12)
				Fund Total:	\$2,336.36



District Fund Account Description Year **Period Revenue** \$2,336.36 **District Total:** 2019 (\$25.12) Totals by Year: 2018 \$1,930.19 2017 \$149.19 2016 \$121.57 2015 \$167.70 2014 \$11.80 2013 (\$14.48)2012 (\$22.89) 2011 \$2.54 2010 \$1.61 2009 \$0.29 2008 \$0.02 2007 \$1.06 2006 \$0.08 2005 \$0.08 2000 \$0.06 1985 \$4.60

1984

1983

\$4.65

\$3.41



District F	und	Account	Description	Year	Period Revenue
ZUMWALT	RURA	L FIRE PROTECTION DISTRICT			
6	0-6084	ZUMWALT RFPD			
		60-6084-27101	Revenue	2018	\$1,074.91
				2017	\$74.60
				2016	\$58.34
				2015	\$77.71
				2014	\$4.60
				2013	(\$8.93
				2012	(\$11.66
				2011	\$0.80
				2010	\$0.49
				2009	\$0.08
				2008	\$0.01
				2007	\$0.30
				2006	\$0.02
				2005	\$0.02
				2000	\$0.02
				1985	\$0.60
				1984	\$0.67
				1983	\$0.63
		60-6084-27102	Interest Revenue	2018	\$9.01
				2017	\$8.58
				2016	\$11.42
				2015	\$13.76
				2014	\$1.61
				2013	\$1.67
				2012	\$0.44
				2011	\$0.43
				2010	\$0.30
				2009	\$0.06
				2007	\$0.24
				2006	\$0.02
				2005	\$0.02
				2000	\$0.02
				1985	\$1.79
				1984	\$1.84
				1983	\$1.36
		60-6084-27103	Refund Interest Revenue	2019	(\$12.65
				Fund Total:	\$1,313.13



District Fund **Period Revenue** Account Description Year \$1,313.13 **District Total:** (\$12.65) Totals by Year: 2019 2018 \$1,083.92 2017 \$83.18 2016 \$69.76 2015 \$91.47 2014 \$6.21 2013 (\$7.26)2012 (\$11.22) 2011 \$1.23 2010 \$0.79 2009 \$0.14 2008 \$0.01 2007 \$0.54 2006 \$0.04 2005 \$0.04 2000 \$0.04

1985

1984

1983

\$2.39

\$2.51

\$1.99



District	Fund	Account	Description	Year	Period Revenue
FERN R	IDGE LIB	BRARY DISTRICT			
	69-692	FERN RIDGE LIBRARY DISTRICT			
		69-6925-27101	Revenue	2018	\$2,269.12
				2017	\$158.95
				2016	\$102.81
				2015	\$139.86
				2014	\$8.37
				2013	(\$15.49)
				2012	(\$21.08)
				2011	\$1.52
				2010	\$0.94
				2009	\$0.16
				2008	\$0.01
				2007	\$0.53
				2006	\$0.04
				2005	\$0.03
				2000	\$0.03
		69-6925-27102	Interest Revenue	2018	\$19.01
				2017	\$18.21
				2016	\$20.09
				2015	\$24.75
				2014	\$2.91
				2013	\$2.88
				2012	\$0.81
				2011	\$0.80
				2010	\$0.55
				2009	\$0.11
				2008	\$0.01
				2007	\$0.43
				2006	\$0.03
				2005	\$0.03
				2000	\$0.03
				1985	\$1.59
				1984	\$1.64
				1983	\$1.21
		69-6925-27103	Refund Interest Revenue	2019	(\$22.04)
				Fund Total:	\$2,718.85



District Fund Account Description Year **Period Revenue** \$2,718.85 **District Total:** 2019 (\$22.04) Totals by Year: 2018 \$2,288.13 2017 \$177.16 2016 \$122.90 2015 \$164.61 2014 \$11.28 2013 (\$12.61)2012 (\$20.27) 2011 \$2.32 2010 \$1.49 2009 \$0.27 2008 \$0.02 2007 \$0.96 2006 \$0.07 2005 \$0.06 2000 \$0.06

1985

1984

1983

\$1.59

\$1.64

\$1.21





District	Fund	Account	Description		Year	Period Revenue
LANE LI	BRARY [DISTRICT				
	69-6950	LANE LIBRARY DISTRICT				
		69-6950-27101	Revenue		2018	\$1,413.66
					2017	\$97.24
					2016	\$73.49
					2015	\$101.69
					2014	\$6.12
					2013	(\$11.97)
					2012	(\$15.89)
					2011	\$1.09
					2010	\$0.65
					2009	\$0.11
					2008	\$0.01
					2007	\$0.35
					2006	\$0.03
		60 6050 27402	Interest Devenue		2005	\$0.02
		69-6950-27102	Interest Revenue		2018	\$11.82
					2017	\$11.15 \$14.26
					2016 2015	\$14.36 \$17.98
					2013	\$2.15
					2014	\$2.13 \$2.25
					2013	\$0.61
					2012	\$0.58
					2010	\$0.39
					2009	\$0.07
					2007	\$0.29
					2006	\$0.02
					2005	\$0.02
		69-6950-27103	Refund Interest Revenue		2019	(\$16.91)
				Fund	d Total:	\$1,711.38
				Distric	t Total:	\$1,711.38
				Totals by Year:	2019	(\$16.91)
					2018	\$1,425.48
					2017	\$108.39
					2016	\$87.85
					2015	\$119.67
					2014	\$8.27
					2013	(\$9.72)
					2012	(\$15.28)
					2011	\$1.67
					2010	\$1.04
					2009	\$0.18
					2009	\$0.13 \$0.01
					2008	\$0.64
					2007	\$0.04 \$0.05
					2005	\$0.04



District	Fund	Account	Description	Year	Period Revenue
SIUSLA	W PUBLI	C LIBRARY DISTRICT			
	69-697	SIUSLAW PUBLIC LIBRARY DISTRIC	ст		
		69-6975-27101	Revenue	2018	\$3,264.24
				2017	\$227.97
				2016	\$173.09
				2015	\$241.46
				2014	\$14.77
				2013	(\$28.85)
				2012	(\$38.64)
				2011	\$2.73
				2010	\$1.66
				2009	\$0.28
				2008	\$0.02
				2007	\$1.08
				2006	\$0.08
				2005	\$0.07
				2000	\$0.06
				1985	\$0.67
		69-6975-27102	Interest Revenue	2018	\$27.38
				2017	\$26.17
				2016	\$33.79
				2015	\$42.73
				2014	\$5.14
				2013	\$5.42
				2012	\$1.48
				2011	\$1.44
				2010	\$0.98
				2009	\$0.19
				2008	\$0.02
				2007	\$0.87
				2006	\$0.07
				2005	\$0.07
				2000	\$0.08
				1985	\$6.22
				1984	\$6.41
				1983	\$4.72
		69-6975-27103	Refund Interest Revenue	2019	(\$40.76)
				Fund Total:	\$3,983.11



District Fund Account Description Year **Period Revenue** \$3,983.11 **District Total:** 2019 (\$40.76) Totals by Year: 2018 \$3,291.62 2017 \$254.14 2016 \$206.88 2015 \$284.19 2014 \$19.91 2013 (\$23.43)2012 (\$37.16) 2011 \$4.17 2010 \$2.64 2009 \$0.47 2008 \$0.04 2007 \$1.95 2006 \$0.15 2005 \$0.14 2000 \$0.14

1985

1984

1983

\$6.89

\$6.41

\$4.72



District	Fund	Account	Description	Year	Period Revenue
RIVER F	ROAD PA	RK & RECREATION DIS	TRICT		
	70-7010	RIVER ROAD PARK	& RECREATION DISTRICT		
		70-7010-27101	Revenue	2018	\$6,423.54
				2017	\$446.88
				2016	\$341.45
				2015	\$476.51
				2014	\$31.68
				2013	(\$62.38)
				2012	(\$82.89)
				2011	\$5.77
				2010	\$3.49
				2009	\$0.60
				2008	\$0.03
				2007	\$1.83
				2006	\$0.13
				2005	\$0.13
				2000	\$0.12
				1985	\$3.32
				1984	\$3.16
				1983	\$2.32
		70-7010-27102	Interest Revenue	2018	\$53.89
				2017	\$51.32
				2016	\$66.70
				2015	\$84.26
				2014	\$11.02
				2013	\$11.72
				2012	\$3.18
				2011	\$3.03
				2010	\$2.07
				2009	\$0.39
				2008	\$0.03
				2007	\$1.50
				2006	\$0.12
				2005	\$0.13
				2000	\$0.16
				1985	\$13.29
				1984	\$13.71
				1983	\$10.08
		70-7010-27103	Refund Interest Revenue	2019	(\$87.88)
				Fund Total:	\$7,834.41



District Fund Account Description Year **Period Revenue** \$7,834.41 **District Total:** 2019 (\$87.88) Totals by Year: 2018 \$6,477.43 2017 \$498.20 2016 \$408.15 2015 \$560.77 2014 \$42.70 2013 (\$50.66) 2012 (\$79.71) 2011 \$8.80 2010 \$5.56 2009 \$0.99 2008 \$0.06 2007 \$3.33 2006 \$0.25 2005 \$0.26 2000 \$0.28

1985

1984

1983

\$16.61

\$16.87

\$12.40



District	Fund	Account	Description	Year	Period Revenue
WILLAN	IALANE I	PARK & RECREATION	ON DISTRICT		
	70-7020	WILLAMALANE	PARK & RECREATION DISTRICT		
		70-7020-27101	Revenue	2018	\$37,974.69
				2017	\$2,666.25
				2016	\$2,047.13
				2015	\$2,841.45
				2014	\$180.54
				2013	(\$354.84)
				2012	(\$391.57)
				2011	\$27.25
				2010	\$16.32
				2009	\$2.86
				2008	\$0.20
				2007	\$10.22
				2006	\$0.73
				2005	\$0.73
				2000	\$0.62
				1985	\$14.40
				1984	\$13.78
				1983	\$10.04
		70-7020-27102	Interest Revenue	2018	\$318.53
				2017	\$306.00
				2016	\$399.87
				2015	\$502.50
				2014	\$62.77
				2013	\$66.67
				2012	\$15.01
				2011	\$14.34
				2010	\$9.71
				2009	\$1.87
				2008	\$0.16
				2007	\$8.28
				2006	\$0.64
				2005	\$0.69
				2000	\$0.83
				1985	\$56.66
				1984	\$58.44
				1983	\$42.97
		70-7020-27103	Refund Interest Revenue	2019	(\$500.45)
				Fund Total:	\$46,426.29



District Fund Account Description Year **Period Revenue District Total:** \$46,426.29 (\$500.45) Totals by Year: 2019 2018 \$38,293.22 2017 \$2,972.25 2016 \$2,447.00 2015 \$3,343.95 2014 \$243.31 2013 (\$288.17) 2012 (\$376.56) 2011 \$41.59 2010 \$26.03 2009 \$4.73 2008 \$0.36 2007 \$18.50 2006 \$1.37 2005 \$1.42

2000

1985

1984

1983

\$1.45

\$71.06

\$72.22

\$53.01



District	Fund	Account	Description		Year	Period Revenue
ALSEA	SCHOOL	DISTRICT 7J				
	45-4114	ALSEA SCHOOL DISTRICT 7J				
		45-4114-27101	Revenue		2018	\$32.23
					2017	\$2.26
					2016	\$1.72
					2015	\$2.38
					2014	\$0.15
					2013	(\$0.28)
					2012	(\$0.38)
					2011	\$0.03
					2010	\$0.02
					2007	\$0.01
					1985	\$0.06
					1983	\$0.05
		45-4114-27102	Interest Revenue		2018	\$0.40
					2017	\$0.38
					2016	\$0.50
					2015	\$0.63
					2014	\$0.06
					2013	\$0.07
					2012	\$0.01
					2011	\$0.02
					2010	\$0.02
					2007	\$0.01
					1985	\$0.08
					1984	\$0.08
					1983	\$0.06
		45-4114-27103	Refund Interest Revenue		2019	(\$0.38)
				Fund	l Total:	\$40.19
				District	t Total:	\$40.19
				Totals by Year:	2019	(\$0.38)
					2018	\$32.63
					2017	\$2.64
					2016	\$2.22
					2015	\$3.01
					2014	\$0.21
					2013	(\$0.21)
					2013	(\$0.37)
					2012	\$0.05
					2011	\$0.03 \$0.04
					2007	\$0.02
					1985	\$0.14
					1984	\$0.08
					1983	\$0.11





District	Fund	Account	Description	Year	Period Revenue
BETHEL	ссноо	L DISTRICT 52			
	45-4052	BETHEL SCHOOL DISTRICT 52			
		45-4052-27101	Revenue	2018	\$53,551.58
				2017	\$3,674.31
				2016	\$2,715.49
				2015	\$5,054.16
				2014	\$304.66
				2013	(\$580.74)
				2012	(\$785.04)
				2011	\$54.67
				2010	\$33.45
				2009	\$6.61
				2008	\$0.46
				2007	\$21.30
				2006	\$1.51
				2005	\$1.45
				2000	\$1.26
				1985	\$51.44
				1984	\$51.05
				1983	\$36.90
		45-4052-27102	Interest Revenue	2018	\$693.01
				2017	\$648.11
				2016	\$801.90
				2015	\$1,358.30
				2014	\$144.01
				2013	\$147.80
				2012	\$46.42
				2011	\$44.34
				2010	\$30.72
				2009	\$6.67
				2008	\$0.54
				2007	\$26.65
				2006	\$2.09
				2005	\$2.11
				2000	\$2.59
				1985	\$191.10
				1984	\$197.10
				1983	\$144.92
		45-4052-27103	Refund Interest Revenue	2019	(\$815.15)
			_	Fund Total:	\$67,867.75
	47-4521				•
		47-4521-27101	Revenue	2018	\$16,573.38
				2017	\$1,174.00
				2016	\$877.38
		47-4521-27102	Interest Revenue	2018	\$214.51
				2017	\$207.07
				2016	\$259.10
		47-4521-27103	Refund Interest Revenue	2019	(\$6.37)
				Fund Total:	\$19,299.07



District Fund Account Description Year **Period Revenue District Total:** \$87,166.82 (\$821.52) Totals by Year: 2019 2018 \$71,032.48 2017 \$5,703.49 2016 \$4,653.87 2015 \$6,412.46 2014 \$448.67 2013 (\$432.94)2012 (\$738.62) 2011 \$99.01 2010 \$64.17 2009 \$13.28 2008 \$1.00 2007 \$47.95 2006 \$3.60 2005 \$3.56 2000 \$3.85

1985

1984

1983

\$242.54

\$248.15

\$181.82



District	Fund	Account	Description	Year	Period Revenue
BLACHI	LY SCHO	OL DISTRICT 90			
	45-4090	BLACHLY SCHOOL DISTRICT			
		45-4090-27101	Revenue	2018	\$995.93
				2017	\$69.74
				2016	\$53.00
				2015	\$74.37
				2014	\$4.46
				2013	(\$8.41)
				2012	(\$11.67)
				2011	\$0.78
				2010	\$0.50
				2009	\$0.09
				2008	\$0.01
				2007	\$0.30
				2006	\$0.02
				2005	\$0.02
				2000	\$0.02
				1985	\$1.28
				1984	\$1.31
				1983	\$1.20
		45-4090-27102	Interest Revenue	2018	\$12.86
				2017	\$12.30
				2016	\$15.65
				2015	\$19.99
				2014	\$2.09
				2013	\$2.13
				2012	\$0.70
				2011	\$0.64
				2010	\$0.45
				2009	\$0.09
				2007	\$0.36
				2006	\$0.03
				2005	\$0.03
				2000	\$0.04
				1985	\$2.40
				1984	\$2.47
				1983	\$1.82
		45-4090-27103	Refund Interest Revenue	2019	(\$11.91)
				Fund Total:	\$1,245.09



District Fund Account Description Year **Period Revenue** \$1,245.09 **District Total:** 2019 (\$11.91) Totals by Year: 2018 \$1,008.79 2017 \$82.04 2016 \$68.65 2015 \$94.36 2014 \$6.55 2013 (\$6.28)2012 (\$10.97) 2011 \$1.42 \$0.95 2010 2009 \$0.18 2008 \$0.01 2007 \$0.66 2006 \$0.05 2005 \$0.05 2000 \$0.06

1985

1984

1983

\$3.68

\$3.78

\$3.02



District	Fund	Account	Description	Year	Period Revenue
CRESW	ELL SCH	OOL DISTRICT 40			
	45-4040	CRESWELL SCHOOL DISTRICT 40			
		45-4040-27101	Revenue	2018	\$16,766.49
				2017	\$1,167.93
				2016	\$984.48
				2015	\$1,370.20
				2014	\$84.82
				2013	(\$162.91)
				2012	(\$218.96)
				2011	\$15.41
				2010	\$9.29
				2009	\$1.59
				2008	\$0.12
				2007	\$5.27
				2006	\$0.30
				2005	\$0.29
				2000	\$0.26
				1985	\$14.31
				1984	\$13.85
				1983	\$9.87
		45-4040-27102	Interest Revenue	2018	\$217.01
				2017	\$205.99
				2016	\$290.73
				2015	\$368.29
				2014	\$40.08
				2013	\$41.48
				2012	\$12.96
				2011	\$12.50
				2010	\$8.55
				2009	\$1.60
				2008	\$0.13
				2007	\$6.58
				2006	\$0.42
				2005	\$0.42
				2000	\$0.53
				1985	\$23.33
				1984	\$24.06
				1983	\$17.69
		45-4040-27103	Refund Interest Revenue	2019	(\$229.72)
				Fund Total:	\$21,105.24



District Fund Account Description Year **Period Revenue** \$21,105.24 **District Total:** (\$229.72) Totals by Year: 2019 2018 \$16,983.50 2017 \$1,373.92 2016 \$1,275.21 2015 \$1,738.49 2014 \$124.90 2013 (\$121.43) 2012 (\$206.00) 2011 \$27.91 2010 \$17.84 2009 \$3.19 2008 \$0.25 2007 \$11.85 2006 \$0.72 2005 \$0.71 2000 \$0.79

\$37.64

\$37.91

\$27.56

1985

1984

1983



District	Fund	Account	Description	Year	Period Revenue
CROW-	APPLEG/	ATE-LORANE SCHOOL DISTRICT 66			
	45-4066	6 CROW-APPLEGATE-LORANE SCH	OOL DISTRICT 66		
		45-4066-27101	Revenue	2018	\$5,648.18
				2017	\$378.62
				2016	\$244.72
				2015	\$329.82
				2014	\$19.62
				2013	(\$37.43)
				2012	(\$49.71)
				2011	\$3.84
				2010	\$2.39
				2009	\$0.43
				2008	\$0.03
				2007	\$1.49
				2006	\$0.10
				2005	\$0.09
				2000	\$0.10
				1985	\$7.36
				1984	\$7.94
				1983	\$2.74
		45-4066-27102	Interest Revenue	2018	\$73.11
				2017	\$66.78
				2016	\$72.25
				2015	\$88.62
				2014	\$9.27
				2013	\$9.53
				2012	\$2.93
				2011	\$3.11
				2010	\$2.20
				2009	\$0.43
				2008	\$0.03
				2007	\$1.86
				2006	\$0.15
				2005	\$0.14
				2000	\$0.20
				1985	\$13.45
				1984	\$13.87
				1983	\$10.20
		45-4066-27103	Refund Interest Revenue	2019	(\$53.26)
				Fund Total:	\$6,875.20



District Fund Account Description Year **Period Revenue** \$6,875.20 **District Total:** 2019 Totals by Year: (\$53.26) 2018 \$5,721.29 2017 \$445.40 2016 \$316.97 2015 \$418.44 2014 \$28.89 2013 (\$27.90)2012 (\$46.78) 2011 \$6.95 2010 \$4.59 2009 \$0.86 2008 \$0.06 2007 \$3.35 2006 \$0.25 2005 \$0.23 2000 \$0.30

1985

1984

1983

\$20.81

\$21.81

\$12.94



District	Fund	Account	Description	Year	Period Revenue
EUGENE	SCHOO	OL DISTRICT 4J			
	45-4004	EUGENE SCHOOL DISTRICT 4J			
		45-4004-27101	Revenue	2018	\$374,922.14
				2017	\$25,564.70
				2016	\$19,035.79
				2015	\$26,301.76
				2014	\$1,573.50
				2013	(\$2,955.09)
				2012	(\$3,674.65)
				2011	\$270.83
				2010	\$168.67
				2009	\$31.53
				2008	\$2.13
				2007	\$103.58
				2006	\$7.53
				2005	\$6.97
				2000	\$5.16
				1985	\$268.96
				1984	\$256.31
				1983	\$209.13
		45-4004-27102	Interest Revenue	2018	\$4,851.98
				2017	\$4,509.16
				2016	\$5,621.65
				2015	\$7,068.80
				2014	\$743.74
				2013	\$752.06
				2012	\$217.33
				2011	\$219.75
				2010	\$155.00
				2009	\$31.81
				2008	\$2.52
				2007	\$129.58
				2006	\$10.34
				2005	\$10.17
				2000	\$10.61
				1985	\$723.74
				1984	\$746.45
				1983	\$548.85
		45-4004-27103	Refund Interest Revenue	2019	(\$4,186.15)
				Fund Total:	\$464,266.34



District Fund Account Description Year **Period Revenue District Total:** \$464,266.34 Totals by Year: 2019 (\$4,186.15) 2018 \$379,774.12 2017 \$30,073.86 2016 \$24,657.44 2015 \$33,370.56 2014 \$2,317.24 2013 (\$2,203.03)2012 (\$3,457.32) 2011 \$490.58 2010 \$323.67 2009 \$63.34 2008 \$4.65 2007 \$233.16 2006 \$17.87 2005 \$17.14 2000 \$15.77

1985

1984

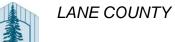
1983

\$992.70

\$757.98

Page 2

\$1,002.76



District	Fund	Account	Description	Year	Period Revenue
FERN R	IDGE SC	HOOL DISTRICT 28J			
	45-4028	FERN RIDGE SCHOOL DISTRICT 28J			
		45-4028-27101	Revenue	2018	\$21,237.52
				2017	\$1,475.33
				2016	\$1,106.21
				2015	\$1,541.45
				2014	\$92.47
				2013	(\$179.83)
				2012	(\$236.14)
				2011	\$16.80
				2010	\$10.07
				2009	\$1.72
				2008	\$0.12
				2007	\$5.53
				2006	\$0.41
				2005	\$0.39
				2000	\$0.32
				1985	\$17.83
				1984	\$19.05
				1983	\$12.19
		45-4028-27102	Interest Revenue	2018	\$274.86
				2017	\$260.23
				2016	\$326.70
				2015	\$414.28
				2014	\$43.74
				2013	\$45.76
				2012	\$13.97
				2011	\$13.64
				2010	\$9.28
				2009	\$1.73
				2008	\$0.13
				2007	\$6.91
				2006	\$0.56
				2005	\$0.57
				2000	\$0.66
				1985	\$32.42
				1984	\$33.44
				1983	\$24.59
		45-4028-27103	Refund Interest Revenue	2019	(\$254.27)
				Fund Total:	\$26,370.64



District Fund Account Description Year **Period Revenue** \$26,370.64 **District Total:** (\$254.27) Totals by Year: 2019 2018 \$21,512.38 2017 \$1,735.56 2016 \$1,432.91 2015 \$1,955.73 2014 \$136.21 2013 (\$134.07) 2012 (\$222.17) 2011 \$30.44 2010 \$19.35 2009 \$3.45 2008 \$0.25 2007 \$12.44 2006 \$0.97 2005 \$0.96

2000

1985

1984

1983

\$0.98

\$50.25

\$52.49

\$36.78



A LIMINA

District	Fund	Account	Description	Year	Period Revenue
HARRIS	BURG S	CHOOL DISTRICT 7			
	45-4055	HARRISBURG SCHOOL DISTRIC	T/WYATT		
		45-4055-27102	Interest Revenue	1985	\$0.21
				1984	\$0.22
				1983	\$0.16
				Fund Total:	\$0.59
	45-4155	HARRISBURG SCHOOL DISTRIC	Т		
		45-4155-27101	Revenue	2018	\$768.40
				2017	\$51.67
				2016	\$39.27
				2015	\$56.12
				2014	\$3.36
				2013	(\$6.32)
				2012	(\$8.98)
				2011	\$0.61
				2010	\$0.38
				2009	\$0.06
				2007	\$0.22
				2006	\$0.02
				2005	\$0.01
				2000	\$0.02
				1985	\$0.89
				1984	\$0.83
				1983	\$0.59
		45-4155-27102	Interest Revenue	2018	\$9.97
				2017	\$9.11
				2016	\$11.58
				2015	\$15.10
				2014	\$1.62
				2013	\$1.63
				2012	\$0.54
				2011	\$0.51
				2010	\$0.34
				2009	\$0.06
				2007	\$0.28
				2006	\$0.02
				2005	\$0.02
				2000	\$0.03
				1985	\$1.51
				1984	\$1.56
				1983	\$1.15
		45-4155-27103	Refund Interest Revenue	2019	(\$8.95)
				Fund Total:	\$953.23



District Fund Account Description Year **Period Revenue** \$953.82 **District Total:** 2019 Totals by Year: (\$8.95)2018 \$778.37 2017 \$60.78 2016 \$50.85 2015 \$71.22 2014 \$4.98 2013 (\$4.69)2012 (\$8.44) 2011 \$1.12 2010 \$0.72 2009 \$0.12 2007 \$0.50 2006 \$0.04 2005 \$0.03 2000 \$0.05 1985 \$2.61

\$2.61

\$1.90

1984

1983



District	Fund	Account	Description	Year	Period Revenue
JUNCTI	ON CITY	SCHOOL DISTRICT	69		
	45-4069	JUNCTION CITY	SCHOOL DISTRICT 69		
		45-4069-27101	Revenue	2018	\$23,198.83
				2017	\$1,606.40
				2016	\$1,211.27
				2015	\$1,240.90
				2014	\$74.86
				2013	(\$139.50)
				2012	(\$185.25)
				2011	\$13.04
				2010	\$7.92
				2009	\$1.39
				2008	\$0.10
				2007	\$4.50
				2006	\$0.32
				2005	\$0.30
				2000	\$0.34
				1985	\$2.76
				1984	\$20.97
				1983	\$2.27
		45-4069-27102	Interest Revenue	2018	\$300.21
				2017	\$283.36
				2016	\$357.73
				2015	\$333.51
				2014	\$35.38
				2013	\$35.51
				2012	\$10.96
				2011	\$10.57
				2010	\$7.29
				2009	\$1.40
				2008	\$0.12
				2007	\$5.64
				2006	\$0.44
				2005	\$0.44
				2000	\$0.70
				1985	\$51.66
				1984	\$53.28
				1983	\$39.17
		45-4069-27103	Refund Interest Revenue	2019	(\$199.82)
				Fund Total:	\$28,388.97



District Fund Account Description Year **Period Revenue** \$28,388.97 **District Total:** (\$199.82) Totals by Year: 2019 2018 \$23,499.04 2017 \$1,889.76 2016 \$1,569.00 2015 \$1,574.41 2014 \$110.24 2013 (\$103.99)2012 (\$174.29) 2011 \$23.61 2010 \$15.21 2009 \$2.79 2008 \$0.22

2007

2006

2005

2000

1985 1984

1983

\$10.14

\$0.76

\$0.74

\$1.04 \$54.42

\$74.25

\$41.44



District	Fund	Account	Description	Year	Period Revenue
LANE CO	OMMUNI	TY COLLEGE			
	48-4180	LANE COMMUNITY COLLEGE			
		48-4180-27101	Revenue	2018	\$91,998.41
				2017	\$6,392.60
				2016	\$4,789.16
				2015	\$6,487.93
				2014	\$411.78
				2013	(\$791.22)
				2012	(\$1,054.93)
				2011	\$75.39
				2010	\$44.69
				2009	\$7.83
				2008	\$0.54
				2007	\$25.07
				2006	\$1.82
				2005	\$1.81
				2000	\$1.47
				1985	\$66.73
				1984	\$64.60
				1983	\$45.22
		48-4180-27102	Interest Revenue	2018	\$1,190.61
				2017	\$1,127.52
				2016	\$1,414.34
				2015	\$1,743.70
				2014	\$194.63
				2013	\$201.36
				2012	\$62.39
				2011	\$61.15
				2010	\$41.06
				2009	\$7.90
				2008	\$0.63
				2007	\$31.35
				2006	\$2.50
				2005	\$2.63
				2000	\$3.02
				1985	\$216.37
				1984	\$223.16
				1983	\$164.09
		48-4180-27103	Refund Interest Revenue	2019	(\$1,118.19)
				Fund Total:	\$114,139.12



District Fund Account Description Year **Period Revenue District Total:** \$114,139.12 Totals by Year: 2019 (\$1,118.19) 2018 \$93,189.02 2017 \$7,520.12 2016 \$6,203.50 2015 \$8,231.63 2014 \$606.41 2013 (\$589.86)2012 (\$992.54) 2011 \$136.54 2010 \$85.75 2009 \$15.73 2008 \$1.17 2007 \$56.42 2006 \$4.32 2005 \$4.44 2000 \$4.49

1985

1984

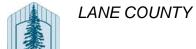
1983

\$283.10

\$287.76

\$209.31

Page 2



District	Fund	Account	Description	Year	Period Revenue
LANE E	DUCATIO	ON SERVICE DISTRICT			
	05-000	LANE EDUCATION SERVICE DIS	TRICT		
		05-0000-27101	Revenue	2018	\$24,131.16
				2017	\$1,673.57
				2016	\$1,259.50
				2015	\$1,752.40
				2014	\$105.72
				2013	(\$201.79)
				2012	(\$269.32)
				2011	\$18.99
				2010	\$11.52
				2009	\$2.03
				2008	\$0.14
				2007	\$6.69
				2006	\$0.47
				2005	\$0.45
				2000	\$0.37
				1985	\$28.01
				1984	\$26.87
				1983	\$18.35
		05-0000-27102	Interest Revenue	2018	\$312.30
				2017	\$295.22
				2016	\$371.92
				2015	\$470.99
				2014	\$49.96
				2013	\$51.34
				2012	\$15.92
				2011	\$15.40
				2010	\$10.59
				2009	\$2.05
				2008	\$0.16
				2007	\$8.40
				2006	\$0.65
				2005	\$0.66
				2000	\$0.77
				1985	\$55.84
				1984	\$57.60
				1983	\$42.35
		05-0000-27103	Refund Interest Revenue	2019	(\$285.39)
				Fund Total:	\$30,041.86



District Fund Account Description Year **Period Revenue District Total:** \$30,041.86 (\$285.39) Totals by Year: 2019 2018 \$24,443.46 2017 \$1,968.79 2016 \$1,631.42 2015 \$2,223.39 2014 \$155.68 2013 (\$150.45)2012 (\$253.40) 2011 \$34.39 2010 \$22.11 2009 \$4.08 2008 \$0.30 2007 \$15.09 2006 \$1.12 2005 \$1.11 2000 \$1.14

1985

1984

1983

\$83.85

\$84.47

\$60.70



District	Fund	Account	Description	Year	Period Revenue
LINCOL	N COUN	TY SCHOOL DISTRICT 143			
	45-4143	B LINCOLN COUNTY SCHOOL DIS	STRICT		
		45-4143-27101	Revenue	2018	\$818.43
				2017	\$56.88
				2016	\$43.14
				2015	\$61.07
				2014	\$3.63
				2013	(\$7.03)
				2012	(\$9.33)
				2011	\$0.72
				2010	\$0.43
				2009	\$0.07
				2007	\$0.23
				2006	\$0.02
				2005	\$0.02
				2000	\$0.01
				1984	\$0.38
				1983	\$0.26
		45-4143-27102	Interest Revenue	2018	\$10.57
		.666_		2017	\$10.04
				2016	\$12.77
				2015	\$16.43
				2014	\$1.72
				2013	\$1.78
				2012	\$0.55
				2012	\$0.58
				2010	\$0.40
				2010	\$0.40 \$0.08
				2009	\$0.08 \$0.29
				2006	\$0.02
				2005	\$0.02
				2000	\$0.03
				1985	\$1.97
				1984	\$2.04
		45 4440 07400	B (11 / 15	1983	\$1.50
		45-4143-27103	Refund Interest Revenue	2019	(\$9.91)
				Fund Total:	\$1,019.81
	45-4165	LINCOLN COUNTY SCHOOL DIS	STRICT 165		
		45-4165-27101	Revenue	1984	\$0.06
				1983	\$0.06
		45-4165-27102	Interest Revenue	1985	\$0.16
				1984	\$0.17
				1983	\$0.12
				Fund Total:	\$0.57



District Fund Account Description Year **Period Revenue** \$1,020.38 **District Total:** 2019 Totals by Year: (\$9.91) 2018 \$829.00 2017 \$66.92 2016 \$55.91 2015 \$77.50 2014 \$5.35 2013 (\$5.25)2012 (\$8.78) 2011 \$1.30 2010 \$0.83 2009 \$0.15 2007 \$0.52 2006 \$0.04 2005 \$0.04 2000 \$0.04

1985

1984

1983

\$2.13

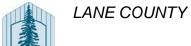
\$2.65

\$1.94

Page 2



District	Fund	Account	Description	Year	Period Revenue
LINN-BE	NTON-LI	NCOLN ESD			
	45-4170	LINN-BENTON-LINCOLN ESD			
		45-4170-27101	Revenue	2018	\$98.17
				2017	\$6.80
				2016	\$5.18
				2015	\$7.34
				2014	\$0.43
				2013	(\$0.85)
				2012	(\$1.12)
				2011	\$0.07
				2010	\$0.05
				2009	\$0.01
				2007	\$0.02
				1985	\$0.04
				1984	\$0.04
		4E 4470 27402	Interest Devenue	1983	\$0.03 \$4.35
		45-4170-27102	Interest Revenue	2018	\$1.25 \$1.40
				2017 2016	\$1.19 \$1.56
				2015	\$1.97
				2014	\$0.19
				2013	\$0.19
				2012	\$0.05
				2012	\$0.07
				2010	\$0.04
				2009	\$0.04
				2007	\$0.03
				1985	\$0.25
				1984	\$0.25
				1983	\$0.19
		45-4170-27103	Refund Interest Revenue	2019	(\$1.17)
				Fund Total:	\$122.31
				District Total:	\$122.31
				Totals by Year: 2019	(\$1.17)
				2018	\$99.42
				2017	\$7.99
				2016	\$6.74
				2015	\$9.31
				2014	\$0.62
				2013	(\$0.63)
				2012	(\$1.07)
				2011	\$0.14
				2010	\$0.09
				2009	\$0.03
				2009	\$0.02
				1985	\$0.05 \$0.29
				1984	\$0.29
				1983	\$0.22



District Fun	d Account	Description	Year	Period Revenue
LOWELL SCI	HOOL DISTRICT 71			
45-4	4071 LOWELL SCHOOL DISTRICT	Γ 7 1		
	45-4071-27101	Revenue	2018	\$4,717.30
			2017	\$270.12
			2016	\$192.85
			2015	\$264.27
			2014	\$15.61
			2013	(\$29.72)
			2012	(\$42.11)
			2011	\$2.94
			2010	\$1.74
			2009	\$0.32
			2008	\$0.02
			2007	\$1.05
			2006	\$0.07
			2005	\$0.07
			2000	\$0.06
			1985	\$4.34
			1984	\$6.32
			1983	\$3.36
	45-4071-27102	Interest Revenue	2018	\$61.04
			2017	\$47.64
			2016	\$56.99
			2015	\$71.00
			2014	\$7.39
			2013	\$7.58
			2012	\$2.48
			2011	\$2.39
			2010	\$1.61
			2009	\$0.31
			2008	\$0.03
			2007	\$1.30
			2006	\$0.10
			2005	\$0.10
			2000	\$0.13
			1985	\$9.33
			1984	\$9.63
			1983	\$7.08
	45-4071-27103	Refund Interest Revenue	2019	(\$42.28)
			Fund Total:	\$5,652.46



District Fund Account Description Year **Period Revenue District Total:** \$5,652.46 2019 (\$42.28) Totals by Year: 2018 \$4,778.34 2017 \$317.76 2016 \$249.84 2015 \$335.27 2014 \$23.00 2013 (\$22.14)2012 (\$39.63) 2011 \$5.33 2010 \$3.35 2009 \$0.63 2008 \$0.05 2007 \$2.35 2006 \$0.17 2005 \$0.17 2000 \$0.19

1985

1984

1983

\$13.67

\$15.95

\$10.44



District	Fund	Account	Description	Year	Period Revenue
MAPLET	TON SCH	OOL DISTRICT 32			
	45-4032	MAPLETON SCHOOL DISTRICT 32			
		45-4032-27101	Revenue	2018	\$2,821.48
				2017	\$197.44
				2016	\$148.43
				2015	\$161.02
				2014	\$9.51
				2013	(\$18.71)
				2012	(\$25.79)
				2011	\$1.81
				2010	\$1.15
				2009	\$0.20
				2008	\$0.01
				2007	\$0.67
				2006	\$0.05
				2005	\$0.05
				2000	\$0.04
				1985	\$4.77
				1984	\$6.04
				1983	\$2.20
		45-4032-27102	Interest Revenue	2018	\$36.55
				2017	\$34.82
				2016	\$43.85
				2015	\$43.25
				2014	\$4.50
				2013	\$4.75
				2012	\$1.52
				2011	\$1.46
				2010	\$1.05
				2009	\$0.20
				2008	\$0.02
				2007	\$0.85
				2006	\$0.07
				2005	\$0.07
				2000	\$0.09
				1985	\$6.16
				1984	\$6.36
				1983	\$4.67
		45-4032-27103	Refund Interest Revenue	2019	(\$26.68)
				Fund Total:	\$3,473.93



District Fund Account Description Year **Period Revenue** \$3,473.93 **District Total:** 2019 (\$26.68) Totals by Year: 2018 \$2,858.03 2017 \$232.26 2016 \$192.28 2015 \$204.27 2014 \$14.01 2013 (\$13.96)2012 (\$24.27) 2011 \$3.27 2010 \$2.20 2009 \$0.40 2008 \$0.03 2007 \$1.52 2006 \$0.12 2005 \$0.12 2000 \$0.13

1985

1984

1983

\$10.93

\$12.40

\$6.87



District	Fund	Account	Description	Year	Period Revenue
MARCO	LA SCHO	OOL DISTRICT 79J			
	45-4079	MARCOLA SCHOOL DISTRICT 79J			
		45-4079-27101	Revenue	2018	\$4,172.62
				2017	\$288.08
				2016	\$218.62
				2015	\$301.99
				2014	\$12.41
				2013	(\$23.57)
				2012	(\$31.72)
				2011	\$2.19
				2010	\$1.34
				2009	\$0.22
				2008	\$0.01
				2007	\$0.76
				2006	\$0.05
				2005	\$0.05
				2000	\$0.06
				1985	\$3.87
				1984	\$4.39
				1983	\$2.27
		45-4079-27102	Interest Revenue	2018	\$54.00
				2017	\$50.81
				2016	\$64.54
				2015	\$81.18
				2014	\$5.86
				2013	\$6.01
				2012	\$1.87
				2011	\$1.78
				2010	\$1.23
				2009	\$0.23
				2008	\$0.02
				2007	\$0.96
				2006	\$0.08
				2005	\$0.08
				2000	\$0.12
				1985	\$8.82
				1984	\$9.10
				1983	\$6.69
		45-4079-27103	Refund Interest Revenue	2019	(\$33.82)
				Fund Total:	\$5,213.20



District Fund Account Description Year **Period Revenue District Total:** \$5,213.20 2019 (\$33.82) Totals by Year: 2018 \$4,226.62 2017 \$338.89 2016 \$283.16 2015 \$383.17 2014 \$18.27 2013 (\$17.56)2012 (\$29.85) 2011 \$3.97 2010 \$2.57 2009 \$0.45 2008 \$0.03 2007 \$1.72 2006 \$0.13 2005 \$0.13 2000 \$0.18 1985 \$12.69

1984

1983

\$13.49

\$8.96



District	Fund	Account	Description	Year	Period Revenue
MCKEN	ZIE SCHO	OOL DISTRICT 68			
	45-4068	MCKENZIE SCHOOL DISTRICT 68			
		45-4068-27101	Revenue	2018	\$6,027.52
				2017	\$418.23
				2016	\$454.96
				2015	\$634.15
				2014	\$38.56
				2013	(\$75.07)
				2012	(\$101.41)
				2011	\$6.91
				2010	\$4.21
				2009	\$0.72
				2008	\$0.05
				2007	\$2.48
				2006	\$0.17
				2005	\$0.17
				2000	\$0.15
				1985	\$6.26
				1984	\$6.95
				1983	\$3.13
		45-4068-27102	Interest Revenue	2018	\$77.98
				2017	\$73.78
				2016	\$134.33
				2015	\$170.41
				2014	\$18.22
				2013	\$19.10
				2012	\$6.01
				2011	\$5.60
				2010	\$3.87
				2009	\$0.73
				2008	\$0.06
				2007	\$3.10
				2006	\$0.24
				2005	\$0.24
				2000	\$0.31
				1985	\$14.50
				1984	\$14.96
				1983	\$11.00
		45-4068-27103	Refund Interest Revenue	2019	(\$105.40)
				Fund Total:	\$7,877.18



District Fund Account Description Year **Period Revenue** \$7,877.18 **District Total:** (\$105.40) Totals by Year: 2019 2018 \$6,105.50 2017 \$492.01 2016 \$589.29 2015 \$804.56 2014 \$56.78 2013 (\$55.97)2012 (\$95.40) 2011 \$12.51 2010 \$8.08 2009 \$1.45 2008 \$0.11 2007 \$5.58 2006 \$0.41 2005 \$0.41 2000 \$0.46 1985

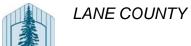
\$20.76

\$21.91

\$14.13

1984

1983



District	Fund	Account	Description	Year	Period Revenue
MONRO	E SCHO	OL DISTRICT 1J			
	45-410	2 MONROE SCHOOL DISTRICT 1J			
		45-4102-27101	Revenue	2018	\$316.86
				2017	\$14.15
				2016	\$10.80
				2015	\$14.87
				2014	\$0.94
				2013	(\$1.79)
				2012	(\$2.32)
				2011	\$0.17
				2010	\$0.10
				2009	\$0.02
				2007	\$0.06
				1985	\$0.20
				1984	\$0.22
				1983	\$0.14
		45-4102-27102	Interest Revenue	2018	\$4.08
				2017	\$2.50
				2016	\$3.17
				2015	\$3.98
				2014	\$0.43
				2013	\$0.43
				2012	\$0.13
				2011	\$0.14
				2010	\$0.10
				2009	\$0.02
				2007	\$0.07
				2006	\$0.01
				2005	\$0.01
				2000	\$0.01
				1985	\$0.64
				1984	\$0.66
				1983	\$0.49
		45-4102-27103	Refund Interest Revenue	2019	(\$2.54)
				Fund Total:	\$368.75



District Fund Account Description Year **Period Revenue** \$368.75 **District Total:** 2019 (\$2.54) Totals by Year: 2018 \$320.94 2017 \$16.65 2016 \$13.97 2015 \$18.85 2014 \$1.37 2013 (\$1.36)2012 (\$2.19) 2011 \$0.31 2010 \$0.20 2009 \$0.04 2007 \$0.13 2006 \$0.01 2005 \$0.01 2000 \$0.01 1985 \$0.84

\$0.88

\$0.63

1984

1983



District	Fund	Account	Description	Year	Period Revenue
OAKRID	GE SCH	OOL DISTRICT 76			
	45-4076	OAKRIDGE SCHOOL DISTRICT 76			
		45-4076-27101	Revenue	2018	\$5,117.58
				2017	\$361.35
				2016	\$276.44
				2015	\$378.42
				2014	\$22.35
				2013	(\$43.86)
				2012	(\$59.89)
				2011	\$3.91
				2010	\$2.34
				2009	\$0.49
				2008	\$0.03
				2007	\$1.57
				2006	\$0.11
				2005	\$0.10
				2000	\$0.10
				1985	\$9.99
				1984	\$11.21
				1983	\$7.36
		45-4076-27102	Interest Revenue	2018	\$66.20
				2017	\$63.73
				2016	\$81.63
				2015	\$101.68
				2014	\$10.57
				2013	\$11.17
				2012	\$3.54
				2011	\$3.16
				2010	\$2.16
				2009	\$0.49
				2008	\$0.04
				2007	\$1.97
				2006	\$0.15
				2005	\$0.15
				2000	\$0.20
				1985	\$11.40
				1984	\$11.76
				1983	\$8.64
		45-4076-27103	Refund Interest Revenue	2019	(\$62.05)
				Fund Total:	\$6,406.19



Run: 4/1/2019 11:04:38 AM

Fund Revenue Distribution For Period From 03-01-2019 To 03-31-2019

District Fund Account Description Year **Period Revenue** \$6,406.19 **District Total:** 2019 (\$62.05) Totals by Year: 2018 \$5,183.78 2017 \$425.08 2016 \$358.07 2015 \$480.10 2014 \$32.92 2013 (\$32.69)2012 (\$56.35) 2011 \$7.07 2010 \$4.50 2009 \$0.98 2008 \$0.07 2007 \$3.54 2006 \$0.26 2005 \$0.25 2000 \$0.30

1985

1984

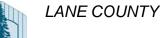
1983

\$21.39

\$22.97

\$16.00

Page 2





District	Fund	Account	Description	Year	Period Revenue
PLEASA	ANT HILL	SCHOOL DISTRICT 1			
	45-400°	1 PLEASANT HILL SCHOOL DISTRIC	т1		
		45-4001-27101	Revenue	2018	\$14,405.88
				2017	\$982.98
				2016	\$735.98
				2015	\$1,008.49
				2014	\$58.87
				2013	(\$111.97)
				2012	(\$148.49)
				2011	\$10.53
				2010	\$6.68
				2009	\$1.23
				2008	\$0.09
				2007	\$4.02
				2006	\$0.30
				2005	\$0.29
				2000	\$0.23
				1985	\$18.68
				1984	\$18.77
				1983	\$12.50
		45-4001-27102	Interest Revenue	2018	\$186.41
				2017	\$173.33
				2016	\$217.35
				2015	\$271.05
				2014	\$27.84
				2013	\$28.50
				2012	\$8.78
				2011	\$8.54
				2010	\$6.13
				2009	\$1.24
				2008	\$0.10
				2007	\$5.03
				2006	\$0.41
				2005	\$0.43
				2000	\$0.48
				1985	\$37.77
				1984	\$38.95
				1983	\$28.64
		45-4001-27103	Refund Interest Revenue	2019	(\$158.71)
				Fund Total:	\$17,887.33



District Fund Account Description Year **Period Revenue** \$17,887.33 **District Total:** (\$158.71) Totals by Year: 2019 2018 \$14,592.29 2017 \$1,156.31 2016 \$953.33 2015 \$1,279.54 2014 \$86.71 2013 (\$83.47)2012 (\$139.71) 2011 \$19.07 2010 \$12.81 2009 \$2.47 2008 \$0.19 2007 \$9.05 2006 \$0.71 2005 \$0.72 2000 \$0.71

1985

1984

1983

\$56.45

\$57.72

\$41.14



District Fund	Account	Description	Year	Period Revenue
SIUSLAW SCHOO	DL DISTRICT 97J			
45-4097	SIUSLAW SCHOOL DISTRICT 97J			
	45-4097-27101	Revenue	2018	\$33,567.95
			2017	\$2,359.50
			2016	\$1,778.05
			2015	\$2,455.93
			2014	\$150.02
			2013	(\$291.55)
			2012	(\$391.19)
			2011	\$28.00
			2010	\$17.87
			2009	\$3.08
			2008	\$0.18
			2007	\$8.95
			2006	\$0.65
			2005	\$0.61
			2000	\$0.53
			1985	\$20.47
			1984	\$19.70
			1983	\$13.99
	45-4097-27102	Interest Revenue	2018	\$434.44
			2017	\$416.18
			2016	\$525.14
			2015	\$660.03
			2014	\$70.87
			2013	\$74.19
			2012	\$23.13
			2011	\$22.70
			2010	\$16.42
			2009	\$3.11
			2008	\$0.22
			2007	\$11.17
			2006	\$0.88
			2005	\$0.89
			2000	\$1.09
			1985	\$62.90
			1984	\$64.87
			1983	\$47.70
	45-4097-27103	Refund Interest Revenue	2019	(\$412.02)
			Fund Total:	\$41,766.65



District Fund Account Description Year **Period Revenue District Total:** \$41,766.65 (\$412.02) Totals by Year: 2019 2018 \$34,002.39 2017 \$2,775.68 2016 \$2,303.19 2015 \$3,115.96 2014 \$220.89 2013 (\$217.36) 2012 (\$368.06) 2011 \$50.70 2010 \$34.29 2009 \$6.19 2008 \$0.40 2007 \$20.12 2006 \$1.53 2005 \$1.50 2000 \$1.62

\$83.37

\$84.57

\$61.69

1985

1984

1983



District	Fund	Account	Description	Year	Period Revenue
SOUTH	LANE SC	CHOOL DISTRICT 45J			
	45-404	SOUTH LANE SCHOOL DISTRIC	T 45J		
		45-4045-27101	Revenue	2018	\$32,796.37
				2017	\$2,299.04
				2016	\$1,809.95
				2015	\$2,249.06
				2014	\$135.95
				2013	(\$271.82)
				2012	(\$351.34)
				2011	\$25.39
				2010	\$15.69
				2009	\$2.73
				2008	\$0.18
				2007	\$9.03
				2006	\$0.65
				2005	\$0.62
				2000	\$0.55
				1985	\$30.06
				1984	\$29.03
				1983	\$19.67
		45-4045-27102	Interest Revenue	2018	\$424.42
				2017	\$405.49
				2016	\$534.52
				2015	\$604.45
				2014	\$64.25
				2013	\$69.18
				2012	\$20.78
				2011	\$20.61
				2010	\$14.41
				2009	\$2.76
				2008	\$0.22
				2007	\$11.29
				2006	\$0.88
				2005	\$0.90
				2000	\$1.13
				1985	\$56.88
				1984	\$58.67
				1983	\$43.14
		45-4045-27103	Refund Interest Revenue	2019	(\$384.89)
				Fund Total:	\$40,749.90



District Fund Account Description Year **Period Revenue District Total:** \$40,749.90 (\$384.89) Totals by Year: 2019 2018 \$33,220.79 2017 \$2,704.53 2016 \$2,344.47 2015 \$2,853.51 2014 \$200.20 2013 (\$202.64)2012 (\$330.56) 2011 \$46.00 2010 \$30.10 2009 \$5.49 2008 \$0.40 2007 \$20.32 2006 \$1.53 2005 \$1.52

2000

1985

1984

1983

\$1.68

\$86.94

\$87.70

\$62.81



District	Fund	Account	Description	Year	Period Revenue
SPRING	FIELD SC	CHOOL DISTRICT 19			
	45-4019	SPRINGFIELD SCHOOL DISTRICT 19			
		45-4019-27101	Revenue	2018	\$110,082.06
				2017	\$7,749.15
				2016	\$5,867.77
				2015	\$8,039.51
				2014	\$482.93
				2013	(\$900.78)
				2012	(\$1,219.91)
				2011	\$86.57
				2010	\$51.59
				2009	\$8.96
				2008	\$0.61
				2007	\$29.90
				2006	\$2.11
				2005	\$2.01
				2000	\$1.73
				1985	\$119.64
				1984	\$115.22
				1983	\$83.44
		45-4019-27102	Interest Revenue	2018	\$1,424.62
				2017	\$1,366.81
				2016	\$1,732.83
				2015	\$2,160.67
				2014	\$228.27
				2013	\$229.25
				2012	\$72.16
				2011	\$70.24
				2010	\$47.40
				2009	\$9.04
				2008	\$0.73
				2007	\$37.42
				2006	\$2.90
				2005	\$2.94
				2000	\$3.55
				1985	\$281.38
				1984	\$290.21
				1983	\$213.39
		45-4019-27103	Refund Interest Revenue	2019	(\$1,275.56)
				Fund Total:	\$137,500.76



District Fund Account Description Year **Period Revenue District Total:** \$137,500.76 Totals by Year: 2019 (\$1,275.56) 2018 \$111,506.68 2017 \$9,115.96 2016 \$7,600.60 2015 \$10,200.18 2014 \$711.20 2013 (\$671.53) 2012 (\$1,147.75) 2011 \$156.81 2010 \$98.99 2009 \$18.00 2008 \$1.34

2007

2006

2005

2000

1985

1984

1983

\$67.32

\$5.01

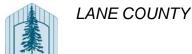
\$4.95

\$5.28


\$401.02

\$405.43

\$296.83



District	Fund	Account	Description	Year	Period Revenue
LANE C	OUNTY I	METROPOLITAN WW SEF	R DISTICT		
	81-810 ⁻	1 LC METROPOLITAN	WW SERVICE DISTRICT		
		81-8101-27101	Revenue	2000	\$0.05
				1985	\$11.43
				1984	\$18.41
				1983	\$14.07
		81-8101-27102	Interest Revenue	2000	\$0.06
				1985	\$24.75
				1984	\$25.53
				1983	\$18.77
				Fund Total:	\$113.07
				District Total:	\$113.07
				Totals by Year: 2000	\$0.11
				1985	\$36.18
				1984	\$43.94
				1983	\$32.84





District	Fund	Account	Description	Year	Period Revenue
PORT O	F SIUSL	AW			
	75-000	PORT OF SIUSLAW			
		75-0000-27101	Revenue	2018	\$1,061.82
				2017	\$74.20
				2016	\$56.55
				2015	\$78.75
				2014	\$4.78
				2013	(\$9.43)
				2012	(\$12.62)
				2011	\$0.88
				2010	\$0.53
				2009	\$0.09
				2008	\$0.01
				2007	\$0.31
				2006	\$0.02
				2005	\$0.02
				2000	\$0.02
				1985	\$0.51
				1984	\$1.12
				1983	\$0.18
		75-0000-27102	Interest Revenue	2018	\$8.89
				2017	\$8.55
				2016	\$11.03
				2015	\$13.93
				2014	\$1.69
				2013	\$1.79
				2012	\$0.48
				2011	\$0.47
				2010	\$0.33
				2009	\$0.06
				2007	\$0.25
				2006	\$0.02
				2005	\$0.02
				2000	\$0.02
				1985	\$1.55
				1984	\$1.60
				1983	\$1.18
		75-0000-27103	Refund Interest Revenue	2019	(\$13.30)
				Fund Total:	\$1,296.30



District Fund Account Description Year **Period Revenue District Total:** \$1,296.30 (\$13.30) 2019 Totals by Year: 2018 \$1,070.71 2017 \$82.75 2016 \$67.58 2015 \$92.68 2014 \$6.47 2013 (\$7.64)2012 (\$12.14) 2011 \$1.35 2010 \$0.86 2009 \$0.15 2008 \$0.01 2007 \$0.56 2006 \$0.04 2005 \$0.04 2000 \$0.04 1985 \$2.06

1984

1983

\$2.72

\$1.36



District	Fund	Account	Description	Year	Period Revenue
WESTE	RN LANE	AMBULANCE DISTRICT	•		
	65-0000	WESTERN LANE AM	BULANCE DISTRICT		
		65-0000-27101	Revenue	2018	\$5,118.35
				2017	\$357.01
				2016	\$270.71
				2015	\$377.68
				2014	\$23.06
				2013	(\$45.26)
				2012	(\$60.38)
				2011	\$3.13
				2010	\$1.91
				2009	\$0.33
				2008	\$0.02
				2007	\$0.79
				2006	\$0.06
				2005	\$0.05
				2000	\$0.03
				1985	\$1.62
				1984	\$1.58
				1983	\$0.85
		65-0000-27102	Interest Revenue	2018	\$42.96
				2017	\$40.97
				2016	\$52.85
				2015	\$66.78
				2014	\$8.03
				2013	\$8.52
				2012	\$2.30
				2011	\$1.66
				2010	\$1.13
				2009	\$0.21
				2008	\$0.01
				2007	\$0.65
				2006	\$0.05
				2005	\$0.05
				2000	\$0.04
				1985	\$3.19
				1984	\$3.29
				1983	\$2.42
		65-0000-27103	Refund Interest Revenue	2019	(\$63.93)
				Fund Total:	\$6,222.72



District Fund Account Description Year **Period Revenue** \$6,222.72 **District Total:** 2019 (\$63.93) Totals by Year: 2018 \$5,161.31 2017 \$397.98 2016 \$323.56 2015 \$444.46 2014 \$31.09 2013 (\$36.74)2012 (\$58.08) 2011 \$4.79 2010 \$3.04 2009 \$0.54 2008 \$0.03 2007 \$1.44 2006 \$0.11 2005 \$0.10 2000 \$0.07 1985 \$4.81

1984

1983

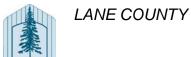
\$4.87

\$3.27



District	Fund	Account	Description		Year	Period Revenue
DEARBO	ORN ISLA	ND WATER CONTROL DISTRICT				
	68-9010	DEARBORN ISLAND WATER CONTR	OL DISTRICT			
		68-9010-27101	Revenue		2018	\$16.76
					2017	\$1.22
					2016	\$1.43
					2015	\$2.07
					2014	\$0.12
					2013	(\$0.27)
					2012	(\$0.49)
					2011	\$0.03
		68-9010-27102	Interest Revenue		2018	\$0.14
					2017	\$0.14
					2016	\$0.24
					2015	\$0.34
					2014	\$0.04
					2013	\$0.04
					2012	\$0.01
					2011	\$0.01
		68-9010-27103	Refund Interest Revenue		2019	(\$0.36)
				Fund	l Total:	\$21.47
				Distric	t Total:	\$21.47
				Totals by Year:	2019	(\$0.36)
					2018	\$16.90
					2017	\$1.36
					2016	\$1.67
					2015	\$2.41
					2014	\$0.16
					2013	(\$0.23)
					2012	(\$0.48)
					2011	\$0.04

Run: 4/1/2019 11:04:38 AM



District	Fund	Account	Description		Year	Period Revenue
DEXTER	SANITA	RY DISTRICT				
	74-0000	DEXTER SANITARY DISTRICT				
		74-0000-27101	Revenue		2018	\$38.52
					2015	\$2.48
					2014	\$0.27
					2013	(\$0.40)
					2012	(\$0.46)
					2011	\$0.03
					2010	\$0.02
					2007	\$0.02
		74-0000-27102	Interest Revenue		2018	\$0.31
					2015	\$0.42
					2014	\$0.10
					2013	\$0.06
					2012	\$0.01
					2011	\$0.01
					2010	\$0.01
					2007	\$0.01
					1985	\$0.02
					1984	\$0.02
		74 0000 07400	Defendable and Develope		1983	\$0.02
		74-0000-27103	Refund Interest Revenue		2019	(\$0.56)
				Fund	l Total:	\$40.91
				Distric	t Total:	\$40.91
				Totals by Year:	2019	(\$0.56)
					2018	\$38.83
					2015	\$2.90
					2014	\$0.37
					2013	(\$0.34)
					2012	(\$0.45)
					2011	\$0.04
					2010	\$0.03
					2007	\$0.03
					1985	\$0.02
					1984	\$0.02
					1004	\$0.02



District	Fund	Account	Description		Year	Period Revenue
FERTILI	E DISTRI	CT IMPROVEMENT				
	68-6830	FERTILE DISTRICT IMPROVEMENT				
		68-6830-27101	Revenue		2018	\$5.29
					2017	\$0.36
					2016	\$0.31
					2015	\$0.43
					2014	\$0.01
					2013	(\$0.06)
					2012	(\$0.08)
					1985	\$0.01
					1984	\$0.01
		68-6830-27102	Interest Revenue		2017	\$0.01
					2016	\$0.04
					2015	\$0.04
					1985	\$0.01
					1984	\$0.01
					1983	\$0.01
		68-6830-27103	Refund Interest Revenue		2019	(\$0.08)
				Fund	l Total:	\$6.32
				District	t Total:	\$6.32
				Totals by Year:	2019	(\$0.08)
				-	2018	\$5.29
					2017	\$0.37
					2016	\$0.35
					2015	\$0.47
					2014	\$0.01
					2013	(\$0.06)
					2012	(\$0.08)
					1985	\$0.02
					1984	\$0.02
					1983	\$0.02

Run: 4/1/2019 11:04:38 AM



District	Fund	Account	Description	Year	Period Revenue
M S PAF	RK COM	MUNITY RELATIONS PROGE	RAM		
	57-000	0 M S PARK COMMUNITY	RELATIONS FEE		
		57-0000-27101	Revenue	2018	\$157.66
				2017	\$10.94
				2016	\$8.41
				2015	\$14.06
				2014	\$0.88
				2013	(\$1.79)
				2012	(\$2.51)
				2011	\$0.18
				2010	\$0.12
				2009	\$0.02
				2007	\$0.07
				2006	\$0.01
				2005	\$0.01
				2000	\$0.01
		57-0000-27102	Interest Revenue	2018	\$1.26
				2017	\$1.21
				2016	\$1.66
				2015	\$2.47
				2014	\$0.30
				2013	\$0.33
				2012	\$0.10
				2011	\$0.09
				2010	\$0.06
				2009	\$0.01
				2007	\$0.06
				2006	\$0.01
				2005	\$0.01
				2000	\$0.01
				1985	\$0.37
				1984	\$0.38
				1983	\$0.28
		57-0000-27103	Refund Interest Revenue	2019	(\$2.51)
				Fund Total:	\$194.17



District Fund **Period Revenue** Account Description Year \$194.17 **District Total:** 2019 (\$2.51) Totals by Year: 2018 \$158.92 2017 \$12.15 2016 \$10.07 2015 \$16.53 2014 \$1.18 2013 (\$1.46)2012 (\$2.41) 2011 \$0.27 2010 \$0.18 2009 \$0.03 2007 \$0.13 2006 \$0.02 2005 \$0.02 2000 \$0.02 1985 \$0.37

\$0.38

\$0.28

1984

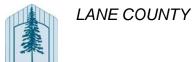
1983



District	Fund	Account	Description		Year	Period Revenue
NOTI LIC	SHTING					
	64-0000	NOTI LIGHTING				
		64-0000-27101	Revenue		2018	\$1.21
					2016	\$0.19
					2015	\$0.25
					2013	(\$0.04)
					2012	(\$0.04)
					1985	\$0.01
					1984	\$0.01
		64-0000-27102	Interest Revenue		2016	\$0.01
					2015	\$0.01
					1985	\$0.01
					1984	\$0.01
					1983	\$0.01
		64-0000-27103	Refund Interest Revenue		2019	(\$0.04)
				Fund	Total:	\$1.60
				District	Total:	\$1.60
				Totals by Year:	2019	(\$0.04)
					2018	\$1.21
					2016	\$0.20
					2015	\$0.26
					2013	(\$0.04)
					2012	(\$0.04)
					1985	\$0.02
					1984	\$0.02
					1983	\$0.01



District	Fund	Account	Description		Year	Period Revenue
COBUR	G URBAN	I RENEWAL DISTRICT				
	50-5006	COBURG URBAN RENEWAL AGENC				
		50-5006-27101	Revenue		2018	\$1,316.31
					2017	\$89.59
					2016	\$66.55
					2015	\$68.11
					2014	\$5.21
					2013	(\$7.27)
					2012	(\$15.18)
					2011	\$1.12
					2010	\$0.69
					2009	\$0.13
					2008	\$0.01
					2007	\$0.47
					2006	\$0.03
					2005	\$0.03
		50-5006-27102	Interest Revenue		2018	\$11.04
					2017	\$10.30
					2016	\$13.03
					2015	\$12.06
					2014	\$1.83
					2013	\$1.37
					2012	\$0.58
					2011	\$0.58
					2010	\$0.40
					2009	\$0.09
					2007	\$0.38
					2006	\$0.03
					2005	\$0.03
		50-5006-27103	Refund Interest Revenue		2019	(\$10.43)
				Fund	Total:	\$1,567.09
				District	Total:	\$1,567.09
				Totals by Year:	2019	(\$10.43)
					2018	\$1,327.35
					2017	\$99.89
					2016	\$79.58
					2015	\$80.17
					2014	\$7.04
					2013	(\$5.90)
					2012	(\$14.60)
					2012	\$1.70
					2010	\$1.09
					2009	\$0.22
					2008	\$0.01
					2007	\$0.85
					2006	\$0.06
					2005	\$0.06



District	Fund	Account	Description	Year	Period Revenue		
COTTAGE GROVE URBAN RENEWAL							
	50-5011	COTTAGE GROVE UR	BAN RENEWAL				
		50-5011-27101	Revenue	2000	\$0.05		
				1985	\$2.37		
				1984	\$2.15		
				1983	\$1.51		
		50-5011-27102	Interest Revenue	2000	\$0.07		
				Fund Total:	\$6.15		
				District Total:	\$6.15		
				Totals by Year: 2000	\$0.12		
				1985	\$2.37		
				1984	\$2.15		
				1983	\$1.51		



District	Fund	Account	Description	Year	Period Revenue
EUGENI	E URBAN	RENEWAL DOWNTOWN			
	50-5031	EUGENE URBAN RENEWAL DOWN	ΓΟWN		
		50-5031-27101	Revenue	2018	\$8,459.11
				2017	\$531.93
				2016	\$414.60
				2015	\$564.53
				2014	\$33.52
				2013	(\$64.88)
				2012	(\$86.37)
				2011	\$6.46
				2010	\$3.87
				2009	\$0.66
				2008	\$0.05
				2007	\$2.52
				2006	\$0.18
				2005	\$0.18
				2000	\$0.19
				1985	\$11.15
				1984	\$11.03
				1983	\$9.09
		50-5031-27102	Interest Revenue	2018	\$70.96
				2017	\$61.06
				2016	\$81.00
				2015	\$99.84
				2014	\$11.65
				2013	\$12.20
				2012	\$3.31
				2011	\$3.40
				2010	\$2.31
				2009	\$0.43
				2008	\$0.03
				2007	\$2.05
				2006	\$0.16
				2005	\$0.17
				2000	\$0.25
				1985	\$19.28
				1984	\$19.89
		50 5004 07400	B (11 / 15	1983	\$14.62
		50-5031-27103	Refund Interest Revenue	2019	(\$91.88)
				Fund Total:	\$10,208.55



Run: 4/1/2019 11:04:38 AM

Fund Revenue Distribution For Period From 03-01-2019 To 03-31-2019

District Fund Account Description Year **Period Revenue District Total:** \$10,208.55 2019 (\$91.88) Totals by Year: 2018 \$8,530.07 2017 \$592.99 2016 \$495.60 2015 \$664.37 2014 \$45.17 2013 (\$52.68)2012 (\$83.06) 2011 \$9.86 2010 \$6.18 2009 \$1.09 2008 \$0.08 2007 \$4.57 2006 \$0.34 2005 \$0.35 2000 \$0.44

\$30.43

\$30.92

\$23.71

1985

1984

1983



District	Fund	Account	Description	Year	Period Revenue
EUGEN	E URBAN	RENEWAL RIVERFRON	Т		
	50-503	3 EUGENE URBAN REN	NEWAL RIVERFRONT		
		50-5033-27101	Revenue	2018	\$7,846.54
				2017	\$544.24
				2016	\$386.68
				2015	\$424.83
				2014	\$22.05
				2013	(\$42.78)
				2012	(\$44.68)
				2011	\$2.97
				2010	\$1.71
				2009	\$0.28
				2008	\$0.02
				2007	\$0.84
				2006	\$0.06
				2005	\$0.05
				2000	\$0.06
		50-5033-27102	Interest Revenue	2018	\$65.82
				2017	\$62.44
				2016	\$75.51
				2015	\$75.13
				2014	\$7.70
				2013	\$8.03
				2012	\$1.71
				2011	\$1.57
				2010	\$1.02
				2009	\$0.18
				2008	\$0.01
				2007	\$0.68
				2006	\$0.05
				2005	\$0.05
				2000	\$0.08
				1985	\$5.21
				1984	\$5.37
				1983	\$3.95
		50-5033-27103	Refund Interest Revenue	2019	(\$61.50)
				Fund Total:	\$9,395.88



District Fund Account Description Year **Period Revenue** \$9,395.88 **District Total:** 2019 (\$61.50) Totals by Year: 2018 \$7,912.36 2017 \$606.68 2016 \$462.19 2015 \$499.96 2014 \$29.75 2013 (\$34.75)2012 (\$42.97) 2011 \$4.54 2010 \$2.73 2009 \$0.46

2008

2007

2006

2005

2000

1985

1984

1983

\$0.03

\$1.52

\$0.11

\$0.10

\$0.14

\$5.21

\$5.37

\$3.95



LANE COUNTY

District	Fund	Account	Description		Year	Period Revenue		
EUGENE	EUGENE URBAN RENEWAL SL DOWNTOWN							
	50-5032	EUGENE URBAN RENEWAL SP	PECIAL LEVY - DOWNTOWN					
		50-5032-27102	Interest Revenue		1985	\$16.61		
					1984	\$17.13		
					1983	\$12.60		
				Fund	Total:	\$46.34		
				District	Total:	\$46.34		
				Totals by Year:	1985	\$16.61		
					1984	\$17.13		
					1983	\$12.60		

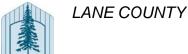


LANE COUNTY

District	Fund	Account	Description		Year	Period Revenue		
EUGENE	EUGENE URBAN RENEWAL SL RIVERFRONT							
	50-5034	EUGENE URBAN RENEWAL SPECIAL	LEVY - RIVERFRONT					
		50-5034-27102	Interest Revenue		1985	\$4.43		
					1984	\$4.57		
					1983	\$3.36		
				Fund	Total:	\$12.36		
				District	Total:	\$12.36		
				Totals by Year:	1985	\$4.43		
					1984	\$4.57		
					1983	\$3.36		



District	Fund	Account	Description	Year	Period Revenue
SPRING	FIELD E	CONOMIC DEVELOPMENT AGENCY			
	50-5056	S SPRINGFIELD DOWNTOWN URBAN	RENEWAL		
		50-5056-27101	Revenue	2018	\$2,554.00
				2017	\$127.28
				2016	\$74.11
				2015	\$94.50
				2014	\$7.07
				2013	(\$9.33)
				2012	(\$7.13)
				2011	\$0.59
				2010	\$0.38
				2009	\$0.08
		50-5056-27102	Interest Revenue	2018	\$21.42
		00 0000 21 102	mereer nevenue	2017	\$14.58
				2016	\$14.50
				2015	\$16.73
				2014	\$2.43
				2013	\$1.76
				2013	\$0.27
				2012	\$0.27 \$0.31
				2010	
					\$0.22
		50 5050 07400	Defeat Hateraat Danier	2009	\$0.06
		50-5056-27103	Refund Interest Revenue	2019	(\$13.50)
	50-5057	GLENWOOD URBAN RENEWAL		Fund Total:	\$2,900.33
	30-3037		Davianua	2049	#2 422 74
		50-5057-27101	Revenue	2018	\$3,422.71
				2017	\$217.42
				2016	\$172.29
				2015	\$234.06
				2014	\$14.07
				2013	(\$24.94)
				2012	(\$33.54)
				2011	\$0.97
				2010	\$0.57
				2009	\$0.11
				2008	\$0.01
				2007	\$0.47
				2006	\$0.02
				2005	\$0.01
		50-5057-27102	Interest Revenue	2018	\$28.75
				2017	\$24.96
				2016	\$33.63
				2015	\$41.40
				2014	\$4.92
				2013	\$4.68
				2012	\$1.28
				2011	\$0.51
				2010	\$0.34
				2009	\$0.07
				2007	\$0.37
				2006	\$0.02
				2005	\$0.01
		50-5057-27103	Refund Interest Revenue	2019	(\$35.41)
					,



District	Fund	Account	Description	Year	Period Revenue
			Fun	d Total:	\$4,109.76
			Distric	t Total:	\$7,010.09
			Totals by Year:	2019	(\$48.91)
				2018	\$6,026.88
				2017	\$384.24
				2016	\$294.53
				2015	\$386.69
				2014	\$28.49
				2013	(\$27.83)
				2012	(\$39.12)
				2011	\$2.38
				2010	\$1.51
				2009	\$0.32
				2008	\$0.01
				2007	\$0.84
				2006	\$0.04

\$0.02

2005



District	Fund	Account	Description		Year	Period Revenue
URBAN	RENEWA	AL AGENCY OF CITY OF FLORENCE				
	50-5043	FLORENCE URBAN RENEWAL				
		50-5043-27101	Revenue		2018	\$1,725.06
					2017	\$106.86
					2016	\$69.36
					2015	\$90.38
					2014	\$5.42
					2013	(\$10.06)
					2012	(\$11.83)
					2011	\$0.97
					2010	\$0.55
					2009	\$0.09
					2007	\$0.11
		50-5043-27102	Interest Revenue		2018	\$14.44
					2017	\$12.30 \$42.50
					2016	\$13.56
					2015 2014	\$15.98 \$1.89
					2014	\$1.89 \$1.90
					2013	\$1.90 \$0.44
					2012	\$0.44 \$0.51
					2010	\$0.33
					2009	\$0.06
					2007	\$0.10
		50-5043-27103	Refund Interest Revenue		2019	(\$14.32)
				Fund	d Total:	\$2,024.10
				Distric	t Total:	\$2,024.10
				Totals by Year:		(\$14.32)
					2018	\$1,739.50
					2017	\$119.16
					2016	\$82.92
					2015	\$106.36
					2014	\$7.31
					2013	(\$8.16)
					2012	(\$11.39)
					2011	\$1.48
					2010	\$0.88
					2009	\$0.15
					2007	\$0.21



District	Fund	Account	Description	Year	Period Revenue
VENETA	URBAN	RENEWAL AGENCY			
	50-506 ⁻	1 VENETA URBAN RENEWAL AGENCY	•		
		50-5061-27101	Revenue	2018	\$2,411.40
				2017	\$163.91
				2016	\$126.78
				2015	\$187.55
				2014	\$12.30
				2013	(\$22.76)
				2012	(\$30.71)
				2011	\$2.20
				2010	\$1.34
				2009	\$0.24
				2008	\$0.01
				2007	\$0.72
				2006	\$0.05
				2005	\$0.05
				2000	\$0.04
				1985	\$0.33
		50-5061-27102	Interest Revenue	2018	\$20.21
				2017	\$18.81
				2016	\$24.78
				2015	\$33.18
				2014	\$4.28
				2013	\$4.27
				2012	\$1.18
				2011	\$1.16
				2010	\$0.79
				2009	\$0.16
				2008	\$0.01
				2007	\$0.58
				2006	\$0.04
				2005	\$0.05
				2000	\$0.05
				1985	\$2.96
				1984	\$3.05
				1983	\$2.25
		50-5061-27103	Refund Interest Revenue	2019	(\$32.05)
				Fund Total:	\$2,939.21



District Fund Account Description Year **Period Revenue** \$2,939.21 **District Total:** 2019 (\$32.05) Totals by Year: 2018 \$2,431.61 2017 \$182.72 2016 \$151.56 2015 \$220.73 2014 \$16.58 2013 (\$18.49)2012 (\$29.53) 2011 \$3.36 2010 \$2.13 2009 \$0.40 2008 \$0.02 2007 \$1.30 2006 \$0.09 2005 \$0.10 2000 \$0.09

\$3.29

\$3.05

\$2.25

1985

1984

1983



LANE COREGON OF SECOND OF

District	Fund	Account	Description	Yea	r Period Revenue
CRESW	ELL WAT	TER CONTROL DISTRICT			
	67-6707	CRESWELL WATER CONTR	ROL DISTRICT		
		67-6707-27101	Revenue	2018	8 \$3.07
				201	7 \$0.23
				2010	6 \$0.18
				201	5 \$0.25
				201	4 \$0.01
				2013	3 (\$0.04)
				1984	· ·
				1983	
		67-6707-27102	Interest Revenue	2010	
				201	·
				198	· ·
				1984	·
				1983	· ·
		67-6707-27103	Refund Interest Revenue	2019	9 (\$0.04)
				Fund Tota	s \$3.73
				District Tota	sl: \$3.73
				Totals by Year: 201	9 (\$0.04)
				2018	8 \$3.07
				201	7 \$0.23
				2010	6 \$0.19
				201	5 \$0.26
				2014	
				201:	· ·
				198	
				1984	
				1983	



District	Fund	Account	Description		Year	Period Revenue
JUNCTI	ON CITY	WATER CONTROL-SPECIAL				_
	68-6836	JUNCTION CITY WATER CONTROL -	SPECIAL DISTRICT			
		68-6836-27101	Revenue		2018	\$127.37
					2017	\$8.71
					2016	\$6.70
					2015	\$9.67
					2014	\$0.47
					2013	(\$0.76)
					2012	(\$0.80)
					2011	\$0.05
					2010	\$0.04
					2009	\$0.01
					2007	\$0.03
					1985	\$0.04
					1984	\$0.04
					1983	\$0.05
		68-6836-27102	Interest Revenue		2018	\$1.03
					2017	\$1.01
					2016	\$1.30
					2015	\$1.71
					2014	\$0.16
					2013	\$0.14
					2012	\$0.03
					2011	\$0.03
					2010	\$0.03
					2009	\$0.01
					2007	\$0.02
		68-6836-27103	Refund Interest Revenue		2019	(\$1.06)
				Fund	d Total:	\$156.03
				Distric	t Total:	\$156.03
				Totals by Year:	2019	(\$1.06)
					2018	\$128.40
					2017	\$9.72
					2016	\$8.00
					2015	\$11.38
					2014	\$0.63
					2013	(\$0.62)
					2012	(\$0.77)
					2011	\$0.08
					2010	\$0.07
					2009	\$0.02
					2007	\$0.05
					1985	\$0.04
					1984	\$0.04
					1983	\$0.05



District	Fund	Account	Description		Year	Period Revenue
RIVER F		ATER CONTROL SUBDISTRICT 1				
	68-6845	RIVER ROAD WATER CONTROL SUB				
		68-6845-27101	Revenue		2018	\$44.21
					2017	\$3.12
					2016	\$2.38
					2015	\$3.34
					2014	\$0.18
					2013	(\$0.38)
					2012	(\$0.49)
					2011	\$0.03
					2010	\$0.02
					2007	\$0.01
					1985	\$0.02
		00 00 45 07400	Laternat Bases		1983	\$0.01
		68-6845-27102	Interest Revenue		2018	\$0.37
					2017	\$0.35
					2016	\$0.45
					2015	\$0.58
					2014	\$0.06
					2013	\$0.05
					2012	\$0.01
					2011	\$0.01
					2010	\$0.01
					2007	\$0.01
					1985	\$0.07
					1984	\$0.07
			54.445		1983	\$0.05
		68-6845-27103	Refund Interest Revenue		2019	(\$0.54)
				Fund	l Total:	\$54.00
				Distric	t Total:	\$54.00
				Totals by Year:	2019	(\$0.54)
				-	2018	\$44.58
					2017	\$3.47
					2016	\$2.83
					2015	\$3.92
					2014	\$0.24
					2013	(\$0.33)
					2012	(\$0.48)
					2011	\$0.04
					2010	\$0.03
					2007	\$0.02
					1985	\$0.09
					1984	\$0.07
					1983	\$0.06



ZACATA STATE OF THE PARTY OF TH

District	Fund	Account	Description		Year	Period Revenue
BLUE R	IVER WA	TER DISTRICT				
	67-6705	BLUE RIVER WATER DISTRICT				
		67-6705-27101	Revenue		2018	\$76.13
					2017	\$4.92
					2016	\$3.72
					2015	\$5.24
					2014	\$0.30
					2013	(\$0.61)
					2012	(\$0.82)
					2011	\$0.05
					2010	\$0.03
					2009	\$0.01
					2007	\$0.02
					1985	\$0.11
					1984	\$0.11
		67 6705 27402	Interest Devenue		1983	\$0.08
		67-6705-27102	Interest Revenue		2018	\$0.61
					2017	\$0.54 \$0.69
					2016 2015	\$0.69 \$0.91
					2015	\$0.91 \$0.10
					2014	\$0.10 \$0.11
					2013	\$0.03
					2012	\$0.03
					2010	\$0.03
					2007	\$0.02
					1985	\$0.11
					1984	\$0.12
					1983	\$0.09
		67-6705-27103	Refund Interest Revenue		2019	(\$0.85)
		0. 0.00 200	Troising interest to tende	Fund	d Total:	\$91.81
				Distric	t I otal:	\$91.81
				Totals by Year:	2019	(\$0.85)
					2018	\$76.74
					2017	\$5.46
					2016	\$4.41
					2015	\$6.15
					2014	\$0.40
					2013	(\$0.50)
					2012	(\$0.79)
					2011	\$0.08
					2010	\$0.05
					2009	\$0.01
					2007	\$0.03
					1985	\$0.22
					1984	\$0.23
					1983	\$0.17
				I	1000	ψ0.17



District	Fund	Account	Description	Year	Period Revenue
GLENW	OOD WA	TER DISTRICT			
	67-671	0 GLENWOOD WATER DISTRICT			
		67-6710-27101	Revenue	2018	\$610.60
				2017	\$44.14
				2016	\$34.71
				2015	\$50.17
				2014	\$3.15
				2013	(\$6.34)
				2012	(\$8.68)
				2011	\$0.61
				2010	\$0.38
				2009	\$0.07
				2007	\$0.25
				2006	\$0.02
				2005	\$0.02
				2000	\$0.02
				1985	\$0.65
				1984	\$0.75
				1983	\$0.56
		67-6710-27102	Interest Revenue	2018	\$5.11
				2017	\$5.05
				2016	\$6.79
				2015	\$8.87
				2014	\$1.08
				2013	\$1.19
				2012	\$0.33
				2011	\$0.33
				2010	\$0.22
				2009	\$0.05
				2007	\$0.21
				2006	\$0.02
				2005	\$0.02
				2000	\$0.02
				1985	\$2.75
				1984	\$2.84
				1983	\$2.09
		67-6710-27103	Refund Interest Revenue	2019	(\$8.93)
				Fund Total:	\$759.12



District Fund Account Description Year **Period Revenue** \$759.12 **District Total:** 2019 Totals by Year: (\$8.93)2018 \$615.71 2017 \$49.19 2016 \$41.50 2015 \$59.04 2014 \$4.23 2013 (\$5.15) 2012 (\$8.35) 2011 \$0.94 2010 \$0.60 2009 \$0.12 2007 \$0.46 2006 \$0.04 2005 \$0.04 2000 \$0.04 1985 \$3.40

\$3.59

\$2.65

1984

1983





District	Fund	Account	Description		Year	Period Revenue
HECETA	WATER	PUD				_
	67-6715	HECETA WATER PUD				
		67-6715-27101	Revenue		2015	\$24.33
					2014	\$1.47
					2013	(\$3.01)
					2012	(\$4.41)
					2011	\$0.31
					2010	\$0.19
					2009	\$0.03
					2007	\$0.11
					2006	\$0.01
					2005	\$0.01
					2000	\$0.01
					1985	\$0.61
					1984	\$0.76
					1983	\$0.58
		67-6715-27102	Interest Revenue		2015	\$4.30
					2014	\$0.50
					2013	\$0.57
					2012	\$0.16
					2011	\$0.17
					2010	\$0.12
					2009	\$0.02
					2007	\$0.09
					2006	\$0.01
					2005	\$0.01
					2000	\$0.01
					1985	\$1.11
					1984	\$1.14
			5.4.11		1983	\$0.84
		67-6715-27103	Refund Interest Revenue		2019	(\$4.09)
				Fund	l Total:	\$25.96
				Distric	t Total:	\$25.96
				Totals by Year:	2019	(\$4.09)
					2015	\$28.63
					2014	\$1.97
					2013	(\$2.44)
					2012	(\$4.25)
					2011	\$0.48
					2010	\$0.31
					2009	\$0.05
					2007	\$0.20
					2006	\$0.02
					2005	\$0.02
					2000	\$0.02
					1985	\$1.72
					1984	\$1.90
					1983	\$1.42



District	Fund	Account	Description	Year	Period Revenue
JUNCTI	ON CITY	WATER CONTROL DIST	RICT		
	68-683	5 JUNCTION CITY WAT	TER CONTROL DISTRICT		
		68-6835-27101	Revenue	2018	\$916.32
				2017	\$63.44
				2016	\$45.53
				2015	\$63.04
				2014	\$3.55
				2013	(\$6.71)
				2012	(\$8.82)
				2011	\$0.66
				2010	\$0.41
				2009	\$0.07
				2007	\$0.25
				2006	\$0.02
				2005	\$0.02
				2000	\$0.02
				1985	\$0.57
				1984	\$0.55
				1983	\$0.41
		68-6835-27102	Interest Revenue	2018	\$7.71
				2017	\$7.29
				2016	\$8.93
				2015	\$11.16
				2014	\$1.23
				2013	\$1.26
				2012	\$0.33
				2011	\$0.35
				2010	\$0.24
				2009	\$0.05
				2007	\$0.21
				2006	\$0.02
				2005	\$0.02
				2000	\$0.02
				1985	\$2.25
				1984	\$2.32
				1983	\$1.70
		68-6835-27103	Refund Interest Revenue	2019	(\$9.54)
				Fund Total:	\$1,114.88



District Fund **Period Revenue** Account Description Year **District Total:** \$1,114.88 2019 Totals by Year: (\$9.54)2018 \$924.03 2017 \$70.73 2016 \$54.46 2015 \$74.20 2014 \$4.78 2013 (\$5.45)2012 (\$8.49) 2011 \$1.01 2010 \$0.65 2009 \$0.12 2007 \$0.46 2006 \$0.04 2005 \$0.04 2000 \$0.04 1985 \$2.82

\$2.87

\$2.11

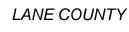
1984

1983



LANE COUNTY

District Fund	Account	Description	Year	Period Revenue
MAPLETON WA	FER DISTRICT			
67-672	0 MAPLETON WATER DISTRICT			
	67-6720-27101	Revenue	1984	\$0.03
			1983	\$0.03
			Fund Total:	\$0.06
			District Total:	\$0.06
			Totals by Year: 1984	\$0.03
			1983	\$0.03





District	Fund	Account	Description	Year	Period Revenue
MARCO	LA WATE	ER DISTRICT			
	67-6725	MARCOLA WATER DISTRICT			
		67-6725-27101	Revenue	2018	\$40.06
				2017	\$2.68
				2016	\$2.02
				2015	\$2.77
				2014	\$0.18
				2013	(\$0.34)
				2012	(\$0.44)
				2011	\$0.03
				2010	\$0.02
				2007	\$0.01
				1985	\$0.02
				1984	\$0.02
		07.0705.07400		1983	\$0.01
		67-6725-27102	Interest Revenue	2018	\$0.33
				2017	\$0.34
				2016	\$0.36
				2015	\$0.48
				2014	\$0.06 \$0.05
				2013 2012	\$0.05 \$0.01
				2012	\$0.01
				2010	\$0.01
				2007	\$0.01
				1985	\$0.06
				1984	\$0.06
				1983	\$0.04
		67-6725-27103	Refund Interest Revenue	2019	(\$0.46)
				Fund Total:	\$48.40
				District Total:	\$48.40
				Totals by Year: 2019	(\$0.46)
				2018	\$40.39
				2017	\$3.02
				2016	\$2.38
				2015	\$3.25
				2014	\$0.24
				2013	(\$0.29)
				2012	(\$0.43)
				2011	\$0.04
				2010	\$0.03
				2007	\$0.02
				1985	\$0.08
				1984	\$0.08
				1983	\$0.05
				1963	CU.U¢



District	Fund	Account	Description	,	Year	Period Revenue
MCKEN	ZIE PALI	SADES WATER SUPPLY CO	RP			
	67-6727	7 MCKENZIE PALISADES \	WATER SUPPLY CORP			
		67-6727-27101	Revenue	2	2018	\$21.23
				2	2017	\$1.45
				2	2016	\$1.13
					2015	\$1.56
					2014	\$0.06
					2013	(\$0.12)
					2012	(\$0.13)
					2011	\$0.01
					1985	\$0.02
					1984	\$0.02
		07 0707 07400			1983	\$0.02
		67-6727-27102	Interest Revenue		2018	\$0.19
					2017	\$0.18
					2016	\$0.21
					2015	\$0.26
					1985	\$0.04 \$0.04
					1984	\$0.04 \$0.03
		67-6727-27103	Refund Interest Revenue		1983 2019	(\$0.17)
				Fund 1	_	\$26.03
	73-672	7 WATER DISTRICT BOND	RETIREMENT	i unu i	otai.	Ψ20.03
		73-6727-27102	Interest Revenue	1	1985	\$0.02
		. 0 0. 2. 2. 102	interest revenue		1984	\$0.02
					1983	\$0.01
				Fund 1	-	\$0.05
				District 1	Γotal:	\$26.08
				Totals by Year: 2	2019	(\$0.17)
				2	2018	\$21.42
				2	2017	\$1.63
				2	2016	\$1.34
				2	2015	\$1.82
				2	2014	\$0.06
					2013	(\$0.12)
					2012	(\$0.13)
					2011	\$0.01
					1985	\$0.08
					1984	\$0.08
					1983	\$0.06



District	Fund	Account	Description	Year	Period Revenue
RAINBO	W WATE	ER & FIRE DISTRICT			
	67-673	RAINBOW WATER & FIRE DISTRICT			
		67-6735-27101	Revenue	2018	\$4,876.84
				2017	\$347.69
				2016	\$268.02
				2015	\$378.97
				2014	\$21.79
				2013	(\$43.28)
				2012	(\$58.18)
				2011	\$4.09
				2010	\$2.35
				2009	\$0.41
				2008	\$0.03
				2007	\$1.42
				2006	\$0.09
				2005	\$0.09
				2000	\$0.08
				1985	\$1.38
				1984	\$1.32
				1983	\$1.36
		67-6735-27102	Interest Revenue	2018	\$40.88
				2017	\$39.90
				2016	\$52.35
				2015	\$67.01
				2014	\$7.60
				2013	\$8.13
				2012	\$2.22
				2011	\$2.15
				2010	\$1.40
				2009	\$0.27
				2008	\$0.02
				2007	\$1.15
				2006	\$0.08
				2005	\$0.08
				2000	\$0.10
				1985	\$5.66
				1984	\$5.84
				1983	\$4.29
		67-6735-27103	Refund Interest Revenue	2019	(\$61.13)
				Fund Total:	\$5,982.47



District Fund **Period Revenue** Account Description Year \$5,982.47 **District Total:** 2019 (\$61.13) Totals by Year: 2018 \$4,917.72 2017 \$387.59 2016 \$320.37 2015 \$445.98 2014 \$29.39 2013 (\$35.15)2012 (\$55.96) 2011 \$6.24 2010 \$3.75 2009 \$0.68 2008 \$0.05 2007 \$2.57 2006 \$0.17 2005 \$0.17 2000 \$0.18 1985

\$7.04

\$7.16

\$5.65

1984

1983



District	Fund	Account	Description	Year	Period Revenue
RIVER R	ROAD WA	ATER DISTRICT			
	67-6740	RIVER ROAD WATER DISTRICT			
		67-6740-27101	Revenue	2018	\$3,353.69
				2017	\$233.18
				2016	\$178.13
				2015	\$248.63
				2014	\$15.13
				2013	(\$29.72)
				2012	(\$39.41)
				2011	\$2.74
				2010	\$1.65
				2009	\$0.28
				2008	\$0.02
				2007	\$0.98
				2006	\$0.07
				2005	\$0.07
				2000	\$0.06
				1985	\$2.49
				1984	\$2.52
				1983	\$2.06
		67-6740-27102	Interest Revenue	2018	\$28.16
				2017	\$26.78
				2016	\$34.78
				2015	\$43.94
				2014	\$5.25
				2013	\$5.58
				2012	\$1.51
				2011	\$1.44
				2010	\$0.98
				2009	\$0.18
				2008	\$0.02
				2007	\$0.79
				2006	\$0.06
				2005	\$0.07
				2000	\$0.09
				1985	\$6.72
				1984	\$6.93
				1983	\$5.10
		67-6740-27103	Refund Interest Revenue	2019	(\$41.96)
				Fund Total:	\$4,098.99



District Fund Account Description Year **Period Revenue District Total:** \$4,098.99 2019 Totals by Year: (\$41.96) 2018 \$3,381.85 2017 \$259.96 2016 \$212.91 2015 \$292.57 2014 \$20.38 2013 (\$24.14)2012 (\$37.90)

2011

2010

2009

2008

2007

2006

2005

2000

1985

1984

1983

\$4.18

\$2.63

\$0.46

\$0.04

\$1.77

\$0.13

\$0.14

\$0.15

\$9.21

\$9.45

\$7.16



District	Fund	Account	Description		Year	Period Revenue
SHANGR	RI LA WA	TER DISTRICT				_
	67-6900	SHANGRI LA WATER DISTRICT				
		67-6900-27101	Revenue		2018	\$179.48
					2017	\$12.60
					2016	\$9.56
					2015	\$13.42
					2014	\$0.83
					2013	(\$1.60)
					2012	(\$2.12)
					2011	\$0.15
					2010	\$0.09
		67-6900-27102	Interest Revenue		2018	\$1.46
					2017	\$1.43
					2016	\$1.86
					2015	\$2.38
					2014	\$0.29
					2013	\$0.29
					2012	\$0.09
					2011	\$0.08
			5.4.11		2010	\$0.05
		67-6900-27103	Refund Interest Revenue		2019	(\$2.24)
				Fund	l Total:	\$218.10
				Distric	t Total:	\$218.10
				Totals by Year:	2019	(\$2.24)
					2018	\$180.94
					2017	\$14.03
					2016	\$11.42
					2015	\$15.80
					2014	\$1.12
					2013	(\$1.31)
					2012	(\$2.03)
					2011	\$0.23
					2010	\$0.14





istrict	Fund	Account	Description	Year	Period Revenue
				Report Total:	\$2,147,536.12
				Totals by Year: 2019	(\$135,610.23)
				2018	\$1,813,758.74
				2017	\$152,126.37
				2016	\$129,573.41
				2015	\$175,135.47
				2014	\$13,318.84
				2013	(\$8,035.79)
				2012	(\$17,059.48)
				2011	\$2,908.75
				2010	\$1,935.12
				2009	\$421.57
				2008	\$30.00
				2007	\$1,292.44
				2006	\$100.00
				2005	\$100.00
				2000	\$100.00
				1985	\$6,278.26

(End of Report)

1984

1983

\$6,443.89

\$4,718.76